FY 2025 General Fund Analysis and Treasurer's Monthly Reports December 16, 2024



For the Month Ending November 30, 2024

Prepared by: Karen Ervin Treasurer/CFO

SECTION I

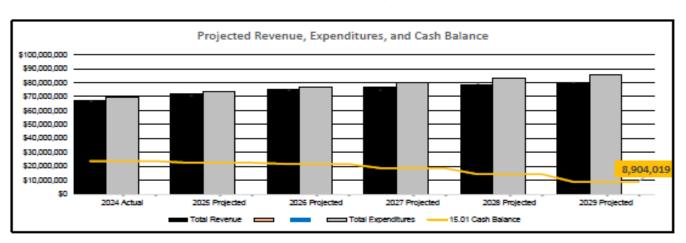
Five Year Forecast (November 30, 2024) General Fund Variance Analysis: Cash, Revenue, & Expenditure



Five-Year Forecast (FY 2025 - FY 2029)

LEBANON CITY SCHOOL DISTRICT - WARREN COUNTY

November, 2024 Forecast Summary Lebanon City School District



Note: Cash balance (Line 7.020) plus any existing levy modeled as renewed or new during the forecast.

Fiscal Year	Fiscal Year	Fiscal Year	Fiscal Year	Fiscal Year
2025	2026	2027	2028	2029
23,839,590	22,744,202	21,817,682	18,785,567	14,510,651
72,109,083	75,539,192	76,827,196	78,707,214	80,350,926
-	-	-	-	-
-	-	-	-	-
(73,204,471)	(76,465,712)	(79,859,311)	(82,982,130)	(85,957,558
(1,095,388)	(926,520)	(3,032,115)	(4,274,915)	(5,606,632
22,744,202	21,817,682	18,785,567	14,510,651	8,904,019
	2025 23,839,590 72,109,083 - - (73,204,471) (1,095,388)	2025 2026 23,839,590 22,744,202 72,109,083 75,539,192 	2025 2026 2027 23,839,590 22,744,202 21,817,682 72,109,083 75,539,192 76,827,196 (73,204,471) (76,465,712) (79,859,311) (1,095,388) (926,520) (3,032,115)	2025 2026 2027 2028 23,839,590 22,744,202 21,817,682 18,785,567 72,109,083 75,539,192 76,827,196 78,707,214

Analysis Without Renewal Levies Included:					
Revenue Surplus or Deficit w/o Levies	(1,095,388)	(926,520)	(3,032,115)	(4,274,915)	(5,606,632)
Ending Balance w/a Levies	22 744 202	24 047 602	10 705 567	14 510 651	2 004 010

In FY 2025 a revenue shortfall is expected. This means that expenditures are expected to be greater than revenue by \$1,095,388 in FY 2025. By the last year of the forecast, FY 2029, the district is expected to have a revenue shortfall where expenditures are projected to be greater than revenue by \$5,606,632. The district would need to cut its FY 2029 projected expenses by 6.52% in order to balance its budget without additional revenue.

The district's cash balance is positive at year-end in FY 2025 and is projected to worsen by FY 2029. A worsening cash balance can erode the district's financial stability over time.

Ohio adopted the Fair School Funding Plan (FSFP) in FY 2022. The plan was continued with increasing phase-in of the formula results. In FY 2024 the per pupil base cost caclulations were updated from FY 2018 cost data to FY 2022. For Lebanon City School District the calculated Base Cost total is \$40,421,281 in FY 2024. The state's share of the calculated Base Cost total is \$7,832,143 or \$1,650 per pupil.

COMPARISON OF CASH BALANCES

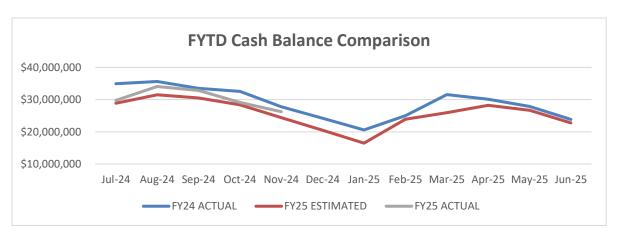
November 30, 2024

Actual Cash Balance		\$26,240,077
Estimated Cash Balance		\$24,429,706
Variance From Estimate	OVER	\$1,810,371
Percent Variance From Estimate	OVER	7.41%
Previous Year Cash Balance		\$27,803,025

Current Encumbrances	\$4,843,266
Current Unencumbered Cash Balance	\$21,396,812
Current Days of Operating Cash (based on Unencumbered Cash Balance)	106.69
Estimated Fiscal Year End Days of Operating Cash	113.40
Minimum General Fund Cash Balance Threshold per Fiscal Policy	36.50
Future Goal for General Fund Cash Balance per Fiscal Policy	120.00

DESCRIPTION: General Fund cash balance as projected on 5-year financial forecast. Actual cash balance to determine number of days of operating cash.

COMMENTS: Cash balance is trending in line with the forecast. This is primarily related to personnel costs, including benefits.



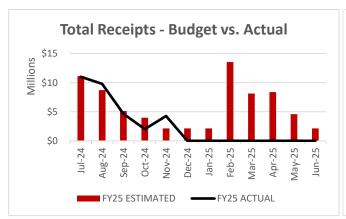
COMPARISON OF TOTAL RECEIPTS

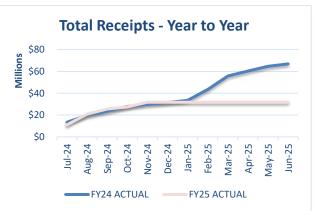
November 30, 2024

		Monthly		Fiscal Year 2025 Year-to-Date
Actual Receipts		\$4,269,145		\$31,729,106
Estimated Receipts		\$2,130,396		\$31,091,982
Variance From Estimate	OVER	\$2,138,748	OVER	\$637,125
Variance From Estimate	OVER	100.39%	OVER	2.05%
		2		*********
Actual Prior Year		\$1,843,333		\$29,669,116
Total Fiscal Year 2025 Estir	nate			\$72,109,084
Percent Of Total Estimate R	Received			44.00%
Percent Of Budget Year Co	mpleted	5	month(s)	41.67%

DESCRIPTION: This category consists of all General Fund revenues contained within this report.

COMMENTS: Total receipts are trending in line with the forecast.





COMPARISON OF LOCAL TAXES

November 30, 2024

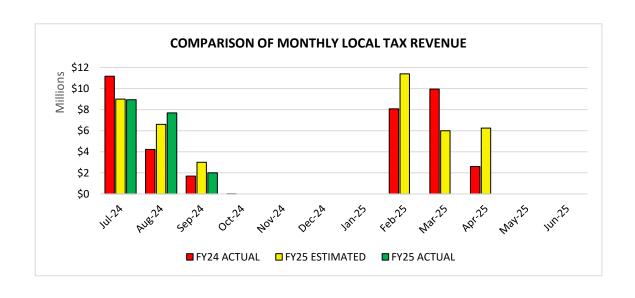
		Monthly			Fiscal Year 2025 Year-to-Date
Actual Tax Receipts			\$0		\$18,628,764
Estimated Tax Receipts			\$0		\$18,600,000
Variance From Estimate	OVER		\$0	OVER	\$28,764
Variance From Estimate	OVER	#DIV/0!		OVER	0.15%
Actual Prior Year			\$0		\$17,097,646
Total Fiscal Year 2025 Estim	ate				\$42,249,431
Percent Of Total Estimate Re	eceived				44.09%
Percent Of Budget Year Con	npleted		5 m	nonth(s)	41.67%

DESCRIPTION: This category consists of real and personal property taxes. Real property taxes are received

in September and April with advances being available the two months prior to settlement.

Personal Property taxes are received in October and June.

COMMENTS: Total receipts are trending in line with the forecast.



COMPARISON OF STATE ROLLBACK

November 30, 2024

		Monthly		Fiscal Year 2025 Year-to-Date
Actual State Receipts		\$1,929,670		\$1,929,670
Estimated State Receipts		\$0		\$1,840,000
Variance From Estimate	OVER	\$1,929,670	OVER	\$89,670
Variance From Estimate	OVER	#DIV/0!	OVER	4.87%
Actual Prior Year		\$4,592		\$1,882,716
Total Fiscal Year 2025 Estimate				\$4,294,893
Percent Of Total Estimate Received				44.93%
Percent Of Budget Year Completed		5	month(s)	41.67%

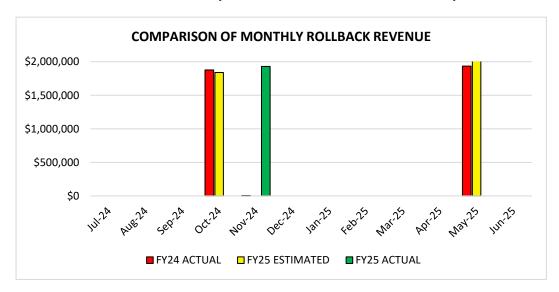
DESCRIPTION: This category consists of homestead/rollback and \$10,000 exemptions received once

for the \$10,000 exemption. Rollback is paid by the State of Ohio around November

and May.

COMMENTS:

Total receipts are trending higher than the forecast. The State payment was more than we received last year, so more than the estimate for this year.



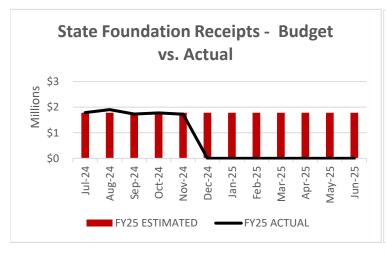
COMPARISON OF STATE FOUNDATION

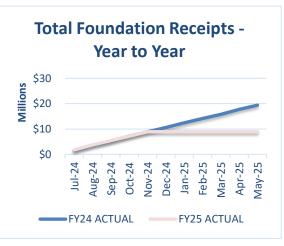
November 30, 2024

		Monthly		Fiscal Year 2025 Year-to-Date
Actual State Receipts		\$1,722,854		\$8,922,248
Estimated State Receipts		\$1,779,827		\$8,899,135
Variance From Estimate	UNDER	(\$56,973)	OVER	\$23,113
Variance From Estimate	UNDER	-3.20%	OVER	0.26%
Actual Drice Voca		\$4.007.050		#0.070.004
Actual Prior Year		\$1,697,852		\$8,878,261
Total Fiscal Year 2025 Estimate				\$21,357,928
Percent Of Total Estimate Received				41.77%
Percent Of Budget Year Complete	ed	5	month(s)	41.67%

DESCRIPTION: This category consists of unrestricted and restricted state aid.

COMMENTS: Total receipts are trending in line with the forecast.





COMPARISON OF OTHER REVENUES

November 30, 2024

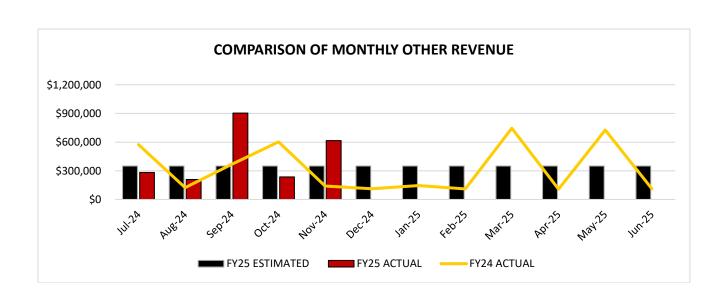
		Monthly		Fiscal Year 2025 Year-to-Date
Actual Other Receipts		\$616,621		\$2,248,425
Estimated Other Receipts		\$350,569		\$1,752,847
Variance From Estimate	OVER	\$266,052	OVER	\$495,578
Variance From Estimate	OVER	75.89%	OVER	28.27%
Actual Prior Year		\$140,890		\$1,810,493
Actual Filor Teal		\$140,090		\$1,010,493
Total Fiscal Year 2025 Estimate				\$4,206,832
Percent Of Total Estimate Receive	d			53.45%
Percent Of Budget Year Complete	d	5	month(s)	41.67%

DESCRIPTION: This category consists of advances-in, transfers-in, notes received, other state sources,

tuition, rent, sale of assets, and other miscellaneous revenues.

COMMENTS: Total receipts are trending more than the forecast. The majority of this increase was due

to a catch-up payment for TIF revenue.



COMPARISON OF TOTAL EXPENDITURES

November 30, 2024

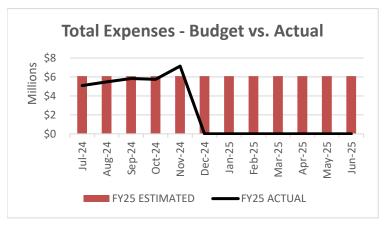
		Monthly		Fiscal Year 2025 Year-to-Date
Actual Expenditures		\$7,150,825		\$29,328,619
Estimated Expenditures		\$6,100,373		\$30,501,865
Variance From Estimate	OVER	\$1,050,452	UNDER	(\$1,173,246)
Variance From Estimate	OVER	17.22%	UNDER	-3.85%
Ast al Disayyasa		#0.500.040		#00.000.500
Actual Prior Year		\$6,588,940		\$28,086,529
Total Fiscal Year 2025 Estima	ate			\$73,204,471
Percent Of Total Estimate Sp	ent			40.06%
Percent Of Budget Year Com	pleted	5 r	month(s)	41.67%

DESCRIPTION: This category consists of all expenditures contained within this report.

COMMENTS: FYTD expenditures are trending less than the forecast. We modified the five-year

forecast to reflect decreased costs for the insurance renewal that will occur in

December.





COMPARISON OF WAGE EXPENDITURES

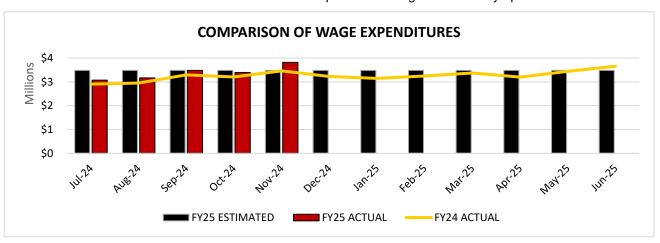
November 30, 2024

		Monthly		Fiscal Year 2025 Year-to-Date
Actual Wage Expenditures		\$3,819,346		\$16,936,617
Estimated Wage Expenditures		\$3,479,143		\$17,395,715
Variance From Estimate	OVER	\$340,203	UNDER	(\$459,098)
Variance From Estimate	OVER	9.78%	UNDER	-2.64%
Actual Prior Year		\$3,462,757		\$15,812,304
Total Fiscal Year 2025 Estimat	е			\$41,749,710
Percent Of Total Estimate Spe	nt			40.57%
Percent Of Budget Year Comp	5 :	41.67%		
Percent of Wage Expenditures	to Revenues			53.38%
Percent of Wage Expenditures	57.75%			
Total Percent of Wages & Fring	ges to Expenditur	es		80.86%

DESCRIPTION: This category consists of regular wages, substitute wages, and supplementals, etc.

COMMENTS:

FYTD expenditures are trending less than the forecast. In reviewing the five-year forecast, we believe the projection reflects current cash flows, so we will continue to monitor this trend to determine potential changes for the May update.



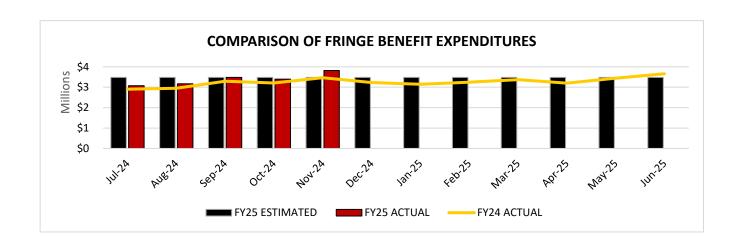
COMPARISON OF FRINGE BENEFIT EXPENDITURES

November 30, 2024

		Monthly		Fiscal Year 2025 Year-to-Date
Actual Fringe Benefit Expenditu	ires	\$1,441,764		\$6,779,084
Estimated Fringe Benefit Exper	\$1,365,096		\$6,825,480	
Variance From Estimate	OVER	\$76,668	UNDER	(\$46,396)
Variance From Estimate	OVER	5.62%	UNDER	-0.68%
Actual Prior Year		\$1,241,626		\$6,501,045
Total Fiscal Year 2025 Estimate	e			\$16,381,146
Percent Of Total Estimate Sper	nt			41.38%
Percent Of Budget Year Compl	eted	5 r	41.67%	
Percent of Fringe Benefits to Ro Total Percent of Wages & Fring				21.37% 74.74%
Percent of Fringe Benefits to To	otal Expenditures			23.11%
Total Percent of Wages & Fring	jes to Expenditur	es		80.86%

DESCRIPTION: This category consists of employee insurance programs, retirement, Medicare, etc.

COMMENTS: FYTD expenditures are trending in line with the forecast.



COMPARISON OF PURCHASED SERVICE EXPENDITURES

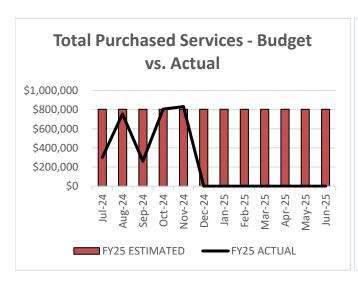
November 30, 2024

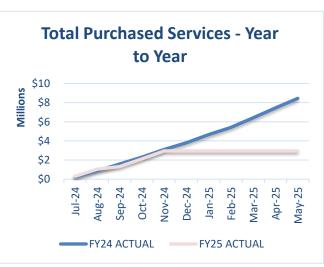
		Monthly		Fiscal Year 2025 Year-to-Date
Actual Service Expenditures		\$831,360		\$2,952,367
Estimated Service Expenditures		\$804,238		\$4,021,190
Variance From Estimate	OVER	\$27,122	UNDER	(\$1,068,823)
Variance From Estimate	OVER	3.37%	UNDER	-26.58%
Actual Prior Year		\$796,688		\$3,095,654
Total Fiscal Year 2025 Estimate				\$0.650.951
Total Fiscal Teal 2023 Estilliate				\$9,650,851
Percent Of Total Estimate Spent				30.59%
Percent Of Budget Year Completed	I	5	month(s)	41.67%

DESCRIPTION: This category consists of contract services, utilities, lease purchase costs, repairs, etc.

COMMENTS:

FYTD expenditures are trending less than the forecast. We will continue to monitor these expenses though we anticipate that this is a timing issue with need for services. We will update the May forecast if needed.





COMPARISON OF SUPPLIES & MATERIAL EXPENDITURES

November 30, 2024

		Monthly		Fiscal Year 2025 Year-to-Date
Actual Material Expenditures		\$201,137		\$1,352,756
Estimated Material Expenditures		\$265,570		\$1,327,850
Variance From Estimate	UNDER	(\$64,433)	OVER	\$24,906
Variance From Estimate	UNDER	-24.26%	OVER	1.88%
Astrol Drise Vese		#040.000		#4.070.000
Actual Prior Year		\$212,039		\$1,270,033
Total Fiscal Year 2025 Estimate				\$3,186,844
Percent Of Total Estimate Spent				42.45%
Percent Of Budget Year Completed		5 :	month(s)	41.67%

DESCRIPTION: This category consists of office supplies and instructional supplies.

COMMENTS: FYTD expenditures are trending in line with the forecast.

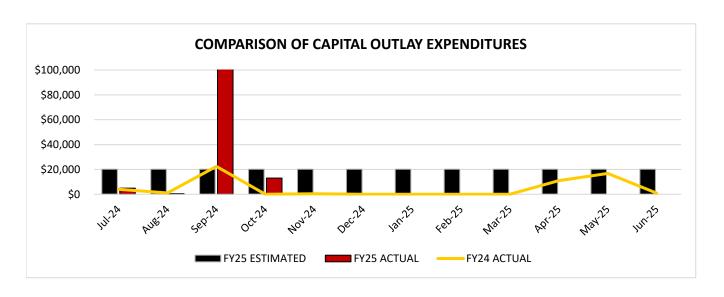


COMPARISON OF EQUIPMENT & CAPITAL EXPENDITURES November 30, 2024

		Monthly		Fiscal Year 2025 Year-to-Date
Actual Equipment Expenditures		\$0		\$147,092
Estimated Equipment Expenditures		\$20,053		\$100,265
Variance From Estimate	UNDER	(\$20,053)	OVER	\$46,827
Variance From Estimate	UNDER	-100.00%	OVER	46.70%
Astual Drive Vers		# 400		фо 7 005
Actual Prior Year		\$408		\$27,885
Total Fiscal Year 2025 Estimate				\$240,640
Percent Of Total Estimate Spent				61.13%
Percent Of Budget Year Completed		5	41.67%	

DESCRIPTION: This category consists of new and replacement equipment, and capital outlay.

COMMENTS: FYTD expenditures are trending higher than the forecast. Capital expenditures are dependent upon need, so costs tend to be inconsistent throughout the year.



COMPARISON OF ALL OTHER EXPENDITURES

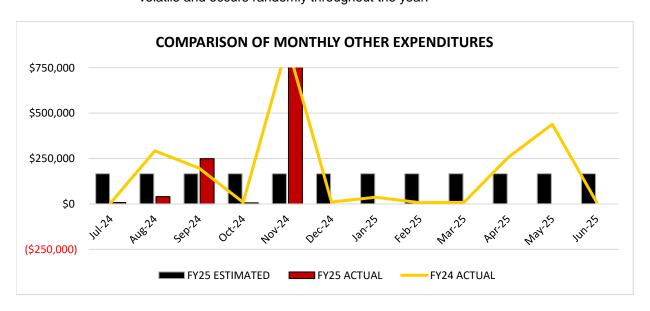
November 30, 2024

		Monthly		Fiscal Year 2025 Year-to-Date
Actual Other Expenditures		\$857,217		\$1,160,703
Estimated Other Expenditures		\$166,273		\$831,365
Variance From Estimate	OVER	\$690,944	OVER	\$329,338
Variance From Estimate	OVER	415.55%	OVER	39.61%
Actual Prior Year		\$875,422		\$1,379,608
Total Fiscal Year 2025 Estimate	е			\$1,995,280
Percent Of Total Estimate Sper	nt			58.17%
Percent Of Budget Year Compl	eted	5	month(s)	41.67%

DESCRIPTION: This category consists of advances, transfers, contingencies, auditor/treasurer fees,

county board deductions, etc.

COMMENTS: FYTD expenditures are trending more than the forecast. This expenditure group is volatile and occurs randomly throughout the year.



SECTION II

Fiscal Policy



Fiscal Policy



1. Structurally Balanced Budget

The annual Operating Budget will be structurally balanced throughout the budget process. Recurring revenues will equal or exceed recurring expenditures in both the proposed and adopted Operating Budgets. If a structural imbalance occurs, a plan will be developed by the Superintendent and Treasurer to bring the budget back into structural balance.

2. Report on How the Budget Is Balanced

The District Superintendent and Treasurer shall report to the Board on how the budget is balanced with a concise narrative, and if the budget is not in balance, the Superintendent and Treasurer will clearly delineate why and present a plan of options for corrective action within 90 days of the initial report.

3. General Fund Balance

The District shall maintain a General Fund Balance as follows:

- An unencumbered operating reserve equivalent to 10% (36.5 days of operating cash) or more of the General Fund's annual expenditure budget at fiscal year-end.
- The District will also only expend up to 100% of the District's annual available resources minus the prior year's reserve without board approval until an unencumbered operating reserve of 20% is met.

4. Use of One-Time Resources

Once the General Fund budget is brought into structural balance, one-time resources such as proceeds from asset sales, debt refinancing, one-time grants, revenue windfalls, budget savings, and similar non-recurring revenues shall not be used for current or new operating expenses. Appropriate uses of one-time resources include establishing and rebuilding emergency and operating reserves, early retirement of debt, capital expenditures and other non-recurring expenditures.

5. Accounting and Financial Reporting

The District will conform to generally accepted accounting principles as promulgated by Government Account Standards Board (GASB) and the Government Finance Officers Association (GFOA). Reporting will include the following:

- Interim Financial Reports: The Treasurer will prepare monthly financial reports for the Board of Education that analyze and evaluate the District's financial performance based upon the District's spending plan which is a month by month breakdown of anticipated revenues and expenditures for the entire fiscal year.
- Red Flag Exceptions: The Treasurer shall advise the Board of Education of significant negative or positive financial information as soon as he or she becomes aware of it and assesses the impact of the financial information on the District's financial situation.

6. Grants

District Staff will identify, apply for and effectively administer federal, state, local and other grants, which address the District's priorities and policy objectives and provide a positive cost benefit to the District, as determined by the Superintendent or his/her designee.

7. Financial Planning

The District shall develop a long-range financial plan that forecasts General Fund expenditures and revenues, which will include three years of history and five years of projections. The long-range financial plan will be updated and filed with the State of Ohio before every May 31st and October 31st. As part of the budget process, the Treasurer will advise the Board of potential long-range positive and negative trends along with an executive summary of those trends. The long-range financial plan should include an analysis of such factors as:

- State Revenue and Expenditure Impacts
- Legislative Issues Passed and Pending
- Real Estate Development Commercial and Residential
- Demographic Changes Effecting Student Population
- And Other Indicators Affecting Funding and Expenditures

8. General Obligation Debt Limits

In keeping with the policy of fiscal responsibility, the District will stay within the General Assemblies debt limitations of nine percent of its tax valuation, except where allowed by law.

9. Policy Annual Review

Each fiscal year, the District's Community Audit Advisory Committee (CAAC) will review/revise this policy and make recommendations to the Board of Education for adoption.

SECTION III

Cash Summary Report (all funds)
Disbursement Summary Report
Lebanon CSD Bank Reconciliation Report
Lebanon CSD Payroll Reconciliation Report
Lebanon CSD Investment Report
Lebanon CSD Interest Earnings Report



FUND-SCO	Description	Initial Cash	MTD Received	FYTD Received	MTD Expended	FYTD Expended	Fund Balance	Encumbrance	Unencumbered Balance
001-0000	General Fund	\$ 23,839,589.55	\$ 4,269,144.78	\$ 31,729,106.39	\$ 7,150,824.64	\$ 29,328,618.79	\$ 26,240,077.15	\$ 4,843,265.61	\$ 21,396,811.54
002-0000	Bond Retirement Fund	9,766,977.68	211,204.66	2,487,484.73	2,101,401.24	3,893,951.05	8,360,511.36	463,800.00	7,896,711.36
003-9008	Lebanon Athletic Facilities Improvements	1,914,344.10	1,184.67	17,749.77	413.00	1,774,322.76	157,771.11	14,080.00	143,691.11
003-9099	Capital Projects Fund	2,742,281.79	78,308.22	775,674.79	570,215.88	2,066,309.60	1,451,646.98	321,764.94	1,129,882.04
004-9000	Building Fund	46,114.94	76.49	718.62	0.00	0.00	46,833.56	0.00	46,833.56
004-9001	Energy Conservation Fund	9,994.32	0.00	0.00	0.00	0.00	9,994.32	0.00	9,994.32
004-9002	2013 Building Fund LFI	324,393.01	0.00	0.00	0.00	0.00	324,393.01	0.00	324,393.01
004-9003	Building Fund/LFI Interest	(5,697.71)	530.71	5,001.76	0.00	0.00	(695.95)	0.00	(695.95)
006-0000	Cafeteria Fund	911,949.60	136,388.81	592,478.58	263,359.15	1,058,330.33	446,097.85	341,624.05	104,473.80
007-9002	Coca-Cola Scholarship Fund	0.00	0.00	1,200.00	0.00	0.00	1,200.00	0.00	1,200.00
007-9003	Lebanon CSD Administration Scholarship Fund	1,553.73	6.42	62.66	0.00	0.00	1,616.39	0.00	1,616.39
007-9006	Dennis Barr Jeffery Memorial Scholarship Fund	122.31	0.50	2.69	0.00	0.00	125.00	0.00	125.00
007-9007	Audrey Aileen Kite Scholarship Fund	138,365.12	561.73	3,027.79	0.00	0.00	141,392.91	0.00	141,392.91
007-9009	Jarod Bennett Memorial Fund	607.20	2.47	13.29	0.00	0.00	620.49	0.00	620.49
007-9013	Donald L. Palmer Scholarship Fund	8,402.56	34.11	183.87	0.00	0.00	8,586.43	0.00	8,586.43
007-9016	Unclaimed Monies Fund	6,664.24	0.00	31,750.94	0.00	0.00	38,415.18	0.00	38,415.18
007-9017	Diversity and Achievement Scholarship	548.28	2.23	12.01	0.00	0.00	560.29	0.00	560.29
007-9019	Gloria Taylor Memorial Scholarship	12,009.75	48.76	262.81	0.00	0.00	12,272.56	0.00	12,272.56
007-9020	Misc. Scholarships	1,000.00	0.00	0.00	0.00	0.00	1,000.00	0.00	1,000.00
007-9100	Molly McCool Memorial Scholarship Fund	242.07	0.98	5.29	0.00	0.00	247.36	0.00	247.36
007-9101	Rosalee Satchell/Domino's Pizza Scholar. Fund	7,411.46	30.09	162.19	0.00	0.00	7,573.65	0.00	7,573.65
008-0000	Louisa Jurey Wright Scholarship Fund	15,790.94	64.09	347.63	0.00	0.00	16,138.57	0.00	16,138.57
008-9001	Michael Rourke Scholarship Fund	3,642.34	14.78	80.18	0.00	0.00	3,722.52	0.00	3,722.52
008-9002	Friends of Academics Scholarship Fund	103,839.85	421.47	2,285.95	0.00	0.00	106,125.80	0.00	106,125.80
008-9004	Ron LeFeber Memorial Scholarship Fund	6,288.65	25.73	189.31	0.00	0.00	6,477.96	0.00	6,477.96
009-9004	LJHS USS Fund	28,802.79	2,187.17	35,287.21	4,603.31	31,523.16	32,566.84	902.67	31,664.17
009-9005	LHS USS Fund	230,998.12	7,600.00	145,313.88	18,705.02	142,051.62	234,260.38	104,101.93	130,158.45
009-9006	Bowman USS Fund	4,714.45	3,766.00	36,222.75	1,836.25	36,352.34	4,584.86	768.80	3,816.06
009-9007	Berry USS Fund	2,233.10	1,129.00	17,616.75	3,552.14	22,837.63	(2,987.78)	2,455.27	(5,443.05)
009-9008	Donovan USS Fund	11,890.78	908.76	25,342.01	1,837.40	11,139.76	26,093.03	1,370.39	24,722.64

FUND-SCO	Description	Initial Cash	MTD Received	FYTD Received	MTD Expended	FYTD Expended	Fund Balance	Encumbrance	Unencumbered Balance
009-9009	Art USS Fund	\$ 3.57	\$ 1,069.25	\$ 18,885.70	\$ 0.00	\$ 3,088.70	\$ 15,800.57	\$ 4,158.07	\$ 11,642.50
009-9010	Math Grades 6-8 USS	372.55	319.50	2,864.75	0.00	0.00	3,237.30	0.00	3,237.30
009-9011	Virtual Learning Supplies	7,543.10	0.00	0.00	0.00	0.00	7,543.10	0.00	7,543.10
010-9000	Classroom Facilities Project State Share	(478,279.29)	0.00	799,320.00	0.00	377,092.33	(56,051.62)	290,052.93	(346,104.55)
010-9001	Classroom Facilities Project Local Share	(88,314.34)	0.00	377,092.33	0.00	0.00	288,777.99	160,691.25	128,086.74
010-9900	Classroom Facilities State Share/Interest	333,229.87	0.00	23.78	0.00	0.00	333,253.65	0.00	333,253.65
010-9901	Classroom Facilities Local Share/Interest	1,772,051.30	472.44	1,983.67	0.00	0.00	1,774,034.97	0.00	1,774,034.97
018-9000	LJHS Neediest Kids of All	515.46	0.00	0.00	0.00	0.00	515.46	0.00	515.46
018-9001	Bowman Neediest Kids of All	2.38	0.00	2,000.00	0.00	500.38	1,502.00	500.00	1,002.00
018-9002	LJHS Morning Market	6,607.20	208.00	555.00	98.31	233.32	6,928.88	266.68	6,662.20
018-9003	Donovan Neediest Kids of All	829.98	0.00	1,500.00	0.00	0.00	2,329.98	1,000.00	1,329.98
018-9005	Berry Neediest Kids of All	181.97	0.00	1,000.00	115.43	264.03	917.94	235.97	681.97
018-9007	LJHS Teachers' Lounge	1,406.87	0.00	61.68	55.00	209.29	1,259.26	200.00	1,059.26
018-9009	LHS Media Center Fund	932.90	41.00	101.00	0.00	0.00	1,033.90	0.00	1,033.90
018-9010	Transportation Dept's Lounge	432.81	18.11	76.99	0.00	0.00	509.80	0.00	509.80
018-9011	Donovan Media Center	8,582.83	12.00	236.55	0.00	223.09	8,596.29	31.76	8,564.53
018-9013	Bowman Media Center	11,832.08	89.00	261.00	0.00	0.00	12,093.08	0.00	12,093.08
018-9015	LJHS Building Fund	13,019.12	746.94	1,769.94	95.00	1,262.48	13,526.58	1,798.00	11,728.58
018-9016	Camp Joy (Berry)	11,488.75	0.00	0.00	0.00	11,488.75	0.00	0.00	0.00
018-9019	Donovan Building Fund	586.14	629.51	3,765.03	934.04	9,084.11	(4,732.94)	2,609.12	(7,342.06)
018-9021	Bowman Building Fund - Student	29,520.35	305.04	1,805.60	11,412.41	15,084.96	16,240.99	1,844.37	14,396.62
018-9023	Berry Building Fund	4,935.41	913.37	12,668.12	655.03	5,424.07	12,179.46	1,658.60	10,520.86
018-9024	LHS Building Fund	11,365.00	198.85	6,450.09	1,980.86	9,019.68	8,795.41	5,820.16	2,975.25
018-9025	LHS Bridges	2,084.11	0.00	2,315.00	211.32	211.32	4,187.79	994.60	3,193.19
018-9027	LJHS Media Center	265.55	0.00	150.00	0.00	0.00	415.55	0.00	415.55
018-9028	Berry Media Center	4,198.32	0.00	65.67	0.00	0.00	4,263.99	1,089.70	3,174.29
018-9029	Ticket Sales Fund	6.48	0.00	0.00	0.00	0.00	6.48	0.00	6.48
018-9031	LJHS - Washington DC Trip	2,830.27	440.00	3,160.00	0.00	0.00	5,990.27	0.00	5,990.27
018-9032	LJHS - Harmon Civic Trust Red Ticket Program	891.37	0.00	2,000.00	200.67	359.40	2,531.97	390.60	2,141.37
018-9033	Bowman Book Program Fund	4,050.66	0.00	0.00	0.00	0.00	4,050.66	0.00	4,050.66
018-9034	Warrior Assistance Fund	1,750.00	0.00	0.00	0.00	0.00	1,750.00	0.00	1,750.00
018-9035		10,220.80	395.80	2,755.00	0.00	1,885.00	11,090.80	0.00	11,090.80
019-9002	Making Middle Schools Work Grant	315.00	0.00	0.00	0.00	0.00	315.00	0.00	315.00
019-9003	Greater Cincy Foundation	5.06	0.00	0.00	0.00	5.06	0.00	0.00	0.00

FUND-SCO	Description	Initial Cash	MTD Received	FYTD Received	MTD Expended	FYTD Expended	Fund Balance	Encumbrance	Unencumbered Balance
	Grant Learning Links		Į.						Darance
019-9005	Greater Cincy Foundation Grant Learning Links	\$ 12.18	\$ 0.00	\$ 0.00	\$ 0.00	\$ 12.18	\$ 0.00	\$ 0.00	\$ 0.00
019-9006	Warren County Board of Dev Disabilites Grant	0.00	0.00	25,000.00	0.00	10,721.46	14,278.54	0.00	14,278.54
019-9008	Donovan Economics Program Fund	107.24	0.00	0.00	0.00	107.24	0.00	0.00	0.00
019-9013	Marth Holden Jennings Grant - McAndrews	4,811.25	0.00	0.00	0.00	0.00	4,811.25	0.00	4,811.25
019-9014	Morning Movers Grant	73.33	0.00	2,500.00	0.00	879.20	1,694.13	1,620.80	73.33
	FUSE Grant - Donovan	4,400.00	0.00	0.00	0.00	0.00	4,400.00	0.00	4,400.00
	LEARNING LINKS GRANT - SENSORY BREAKS LHS	12.21	0.00	0.00	0.00	12.21	0.00	0.00	0.00
019-9022	Hope Squad, Suicide Prevention Grant	283.39	0.00	0.00	0.00	0.00	283.39	0.00	283.39
019-9027	High Schools That Work Mini Grant - LJHS	625.03	0.00	0.00	0.00	0.00	625.03	0.00	625.03
019-9028	Learning Links Grant - Career Tech	1,296.00	0.00	0.00	0.00	0.00	1,296.00	0.00	1,296.00
019-9029	High Schools That Work Mini Grant - LHS	1,000.00	0.00	0.00	0.00	0.00	1,000.00	0.00	1,000.00
022-9000	Volleyball Tournament Fund	3,992.00	(147.00)	2,375.00	0.00	0.00	6,367.00	158.00	6,209.00
022-9001	Boys Soccer Tournament Fund	277.00	0.00	0.00	277.00	277.00	0.00	0.00	0.00
022-9002	Girls Soccer Tournament Fund	0.00	0.00	0.00	0.00	0.00	0.00	130.00	(130.00)
022-9004		1,687.00	0.00	0.00	0.00	1,687.00	0.00	0.00	0.00
022-9006	Softball Tournament Fund	559.00	0.00	0.00	0.00	0.00	559.00	0.00	559.00
022-9007	Football Tournament Fund	3,280.00	7,538.00	7,538.00	0.00	3,280.00	7,538.00	0.00	7,538.00
022-9010	Boys Lacrosse Tournament Fund	517.00	0.00	0.00	0.00	517.00	0.00	0.00	0.00
034-0000	Classroom Facilities Maintenance .5 Mill	995,270.32	3,105.40	244,830.54	120,000.00	609,888.66	630,212.20	95,078.40	535,133.80
200-9000	Junior Council on World Affairs	1,339.06	0.00	0.00	0.00	0.00	1,339.06	0.00	1,339.06
200-9001	LHS Art & Portfolio Club	164.94	0.00	0.00	0.00	0.00	164.94	0.00	164.94
200-9003	LHS Drama Club	12,474.38	0.00	0.00	0.00	0.00	12,474.38	0.00	12,474.38
200-9004	LHS French Club	362.22	0.00	0.00	0.00	0.00	362.22	0.00	362.22
200-9005	LHS Spanish Club	748.08	0.00	0.00	0.00	0.00	748.08	0.00	748.08
	LHS FCCLA	6,107.33	0.00	0.00	0.00	270.00	5,837.33	2,500.00	3,337.33
200-9007	LHS FBLA	3,639.40	0.00	6,305.00	0.00	5,310.00	4,634.40	0.00	4,634.40
200-9008	LHS National Honor Society	4,236.49	0.00	1,005.00	285.77	771.35	4,470.14	431.15	4,038.99
200-9011	LHS Recording Club	646.89	0.00	0.00	0.00	0.00	646.89	0.00	646.89
	AFJROTC	6,215.06	35.00	1,050.00	940.38	3,643.26	3,621.80	844.94	2,776.86

FUND-SCO	Description	Initial Cash	MTD Received	FYTD Received	MTD Expended	FYTD Expended	Fund Balance	Encumbrance	Unencumbered Balance
200-9013	LJHS Student Council	\$ 8,833.40	\$ 0.00	\$ 0.00	\$ 0.00	\$ 0.00	\$ 8,833.40	\$ 250.00	\$ 8,583.40
200-9016	LHS Student Council	40,671.67	0.00	33,754.39	9,515.83	29,253.96	45,172.10	2,380.12	42,791.98
200-9017	LJHS Warrior Pride Yearbook	15,397.71	0.00	2,477.11	0.00	42.84	17,831.98	157.16	17,674.82
200-9025	Key Club	1,859.26	0.00	495.00	0.00	0.00	2,354.26	416.00	1,938.26
200-9027	LHS Outdoor Adventure Club	1,900.62	0.00	0.00	0.00	0.00	1,900.62	0.00	1,900.62
200-9029	LHS Yearbook	38,711.12	3,660.00	14,350.00	5,578.56	13,652.56	39,408.56	2,331.68	37,076.88
200-9030	LJHS Spear Club	1,486.77	0.00	0.00	0.00	0.00	1,486.77	0.00	1,486.77
200-9032	LHS Ecology Club	393.22	0.00	0.00	0.00	0.00	393.22	0.00	393.22
200-9035	LJHS Drama Club	31,380.62	4,650.00	6,161.12	933.74	4,507.48	33,034.26	6,159.76	26,874.50
200-9037	LJHS Renaissance Academic Success	0.00	0.00	0.00	103.66	426.50	(426.50)	296.34	(722.84)
200-9038	LHS Intramurals	210.27	0.00	0.00	0.00	0.00	210.27	0.00	210.27
200-9040	Daylight Prom	2,596.77	0.00	0.00	0.00	0.00	2,596.77	0.00	2,596.77
200-9045	LJHS Science Club	536.85	0.00	0.00	0.00	0.00	536.85	0.00	536.85
200-9046	LHS Gender Sexuality Alliance (GSA)	887.10	0.00	0.00	0.00	0.00	887.10	0.00	887.10
200-9047	LJHS Builders' Club	22.50	0.00	0.00	0.00	0.00	22.50	0.00	22.50
200-9050	LJHS Pop Culture Club	247.86	0.00	0.00	0.00	0.00	247.86	0.00	247.86
200-9051	LHS Beverage Cart	414.04	0.00	0.00	0.00	0.00	414.04	600.00	(185.96)
200-9054	LHS Hope Squad	1,102.20	0.00	0.00	0.00	145.20	957.00	50.00	907.00
200-9055	LJHS WarZone	568.30	0.00	0.00	0.00	0.00	568.30	0.00	568.30
200-9056	LHS Class of 2024	3,671.82	0.00	0.00	0.00	0.00	3,671.82	2,300.00	1,371.82
200-9057	LHS Class of 2025	5,270.59	0.00	270.00	0.00	541.26	4,999.33	157.64	4,841.69
200-9058	Berry Student Council	422.40	0.00	0.00	0.00	0.00	422.40	0.00	422.40
200-9059	LHS Class of 2026	1,463.66	0.00	2,779.00	0.00	373.50	3,869.16	126.50	3,742.66
200-9060	LHS Maroon Makers	60.00	0.00	0.00	0.00	0.00	60.00	0.00	60.00
200-9061	LHS Class of 2027	873.75	0.00	790.00	0.00	577.70	1,086.05	0.00	1,086.05
200-9062	LHS Class of 2028	0.00	0.00	1,325.00	0.00	900.00	425.00	0.00	425.00
200-9063	LHS Business Academy	0.00	600.00	800.00	0.00	268.61	531.39	529.39	2.00
300-9401	Varsity Winter Guard	3,995.22	700.00	1,526.00	0.00	3,255.00	2,266.22	2,600.00	(333.78)
300-9402	Junior Varsity Winter Guard	2,740.57	0.00	0.00	1,511.06	2,211.06	529.51	412.61	116.90
300-9404	LHS Drumline	5,100.34	0.00	0.00	3,197.00	6,030.50	(930.16)	185.00	(1,115.16)
300-9406	Orchestra	5,327.68	0.00	14,131.00	0.00	158.83	19,299.85	9,921.46	9,378.39
300-9500	LHS Athletic Department	19,094.32	9,071.12	226,944.81	29,826.21	207,586.91	38,452.22	94,194.69	(55,742.47)
300-9505	LHS Captain's Council	419.16	0.00	0.00	0.00	0.00	419.16	0.00	419.16
300-9506	Boys Club Volleyball	6,757.67	0.00	160.00	0.00	0.00	6,917.67	1,800.00	5,117.67
300-9513	Indoor Track & Field	1,731.00	120.00	120.00	1,000.00	1,000.00	851.00	1,000.00	(149.00)
300-9514	LJHS Athletic Department	12,496.04	0.00	20,483.97	5,502.17	27,476.33	5,503.68	8,259.00	(2,755.32)
300-9515	LJHS Athletic Concessions	855.08	0.00	0.00	0.00	855.08	0.00	0.00	0.00
300-9516	LHS Dance Team	842.01	0.00	0.00	7.70	899.70	(57.69)	0.00	(57.69)

FUND-SCO	Description	Initial Cash	MTD Received	FYTD Received	MTD Expended	FYTD Expended	Fund Balance	Encumbrance	Unencumbered Balance
300-9517	LHS Warrior Stack	\$ 8,595.67	\$ 0.00	\$ 0.00	\$ 0.00	\$ 1,017.60	\$ 7,578.07	\$ 0.00	\$ 7,578.07
300-9993	LHS Baseball Team - Historical Society	7,549.70	2,259.64	2,259.64	0.00	0.00	9,809.34	7,218.75	2,590.59
401-9024	St. Francis Auxiliary Services FY24	73,633.15	0.00	0.00	2,234.43	29,263.58	44,369.57	1,800.63	42,568.94
401-9025	St. Francis Auxiliary Services FY25	0.00	41,635.31	81,315.56	3,744.41	23,029.93	58,285.63	2,083.20	56,202.43
401-9124	Lebanon United Methodist Kindergarten FY24	9,075.84	0.00	0.00	0.00	3,327.68	5,748.16	497.09	5,251.07
401-9125	Lebanon United Methodist Kinder FY25	0.00	1,927.89	4,677.26	69.60	362.95	4,314.31	154.15	4,160.16
401-9224	Lebanon Christian Auxiliary Services FY24	102,373.44	0.00	0.00	32.54	50,678.32	51,695.12	2,923.52	48,771.60
401-9225	Lebanon Christian Auxiliary Services FY25	0.00	112,853.77	224,595.44	34,227.01	136,866.91	87,728.53	9,161.18	78,567.35
451-9024	FY 24 Network Subsidy	9,705.24	0.00	0.00	9,700.00	9,700.00	5.24	0.00	5.24
451-9025	FY 25 Network Subsidy	0.00	5,000.00	5,000.00	8,833.00	8,833.00	(3,833.00)	0.00	(3,833.00)
467-9020	Student Wellness and Success Fund	93,976.81	0.00	0.00	6,246.85	49,927.25	44,049.56	0.00	44,049.56
499-9020	School Safety Grant	11,361.25	0.00	0.00	0.00	11,361.25	0.00	0.00	0.00
499-9025	School Safety Grant OH BWC FY 25	0.00	0.00	35,979.60	0.00	35,979.60	0.00	0.00	0.00
499-9124	Parent Mentor Grant FY 24	(15.42)	0.00	4,899.09	0.00	4,883.67	0.00	0.00	0.00
499-9125	Parent Mentor Grant FY 25	0.00	0.00	3,485.07	3,213.38	9,516.64	(6,031.57)	0.00	(6,031.57)
499-9224	Skills Trainer Project Grant FY24	(11,400.00)	0.00	11,400.00	0.00	0.00	0.00	0.00	0.00
499-9225	Skills Trainer Project Grant FY25	0.00	0.00	0.00	5,360.73	5,360.73	(5,360.73)	5,360.73	(10,721.46)
499-9424	OH Attorney General School_Law Enfor Technology Grant FY24	30,000.00	0.00	0.00	0.00	0.00	30,000.00	0.00	30,000.00
499-9524	OH Attorney General School Safety Grant FY24	22,744.69	0.00	0.00	0.00	22,744.69	0.00	0.00	0.00
507-9123	ESSER ARP Grant Funds (COVID) - FY23	0.00	0.00	74,402.61	0.00	74,402.61	0.00	100,000.00	(100,000.00)
516-9024	IDEA, PART B FY 24	(79,346.53)	0.00	195,146.86	0.00	228,644.02	(112,843.69)	8,350.00	(121,193.69)
516-9025	IDEA, PART B FY 25	0.00	0.00	0.00	101,366.43	314,999.94	(314,999.94)	173.00	(315,172.94)
536-9025	Title I Supplemental School Impr - Stimulus A	0.00	0.00	0.00	0.00	0.00	0.00	95,500.00	(95,500.00)
	Title III, LEP FY 24	(360.38)	792.71	1,873.85	0.00	1,513.47	0.00	0.00	0.00
551-9025	Title III, LEP FY 25	0.00	0.00	0.00	6,602.62	8,084.05	(8,084.05)	3,000.00	(11,084.05)
572-9024	TITLE I FY 24	(98,207.01)	0.00	159,679.76	0.00	175,727.21	(114,254.46)	1.40	(114,255.86)
572-9025	TITLE I FY 25	0.00	0.00	21,711.57	89,016.77	199,072.29	(177,360.72)	4,592.73	(181,953.45)
572-9125	Expanding Opportunities Grant FY25	0.00	0.00	0.00	541.87	42,141.87	(42,141.87)	6.86	(42,148.73)
584-9024	Title IV-A Student Support & Acad. Enrich.	(24,000.00)	0.00	24,000.00	0.00	7,609.53	(7,609.53)	0.00	(7,609.53)

Cash Summary Report

FUND-SCO	Description	Initial Cash	MTD Received	FYTD Received	MTD Expended	FYTD Expended	Fund Balance	Encumbrance	Unencumbered Balance
584-9025	Title IV-A Student Support & Acad. Enrich.	\$ 0.00	\$ 0.00	\$ 0.00	\$ 0.00	\$ 1,311.69	\$ (1,311.69)	\$ 26,900.00	\$ (28,211.69)
587-9024	IDEA, Early Childhood Education FY 24	(1,788.55)	0.00	1,788.55	0.00	0.00	0.00	0.00	0.00
587-9025	IDEA, Early Childhood Education FY 25	0.00	0.00	0.00	8,959.00	17,918.00	(17,918.00)	0.00	(17,918.00)
590-9024	TITLE II-A FY 24	0.00	0.00	20,097.21	0.00	20,097.21	0.00	0.00	0.00
590-9025	TITLE II-A FY 25	0.00	0.00	21,711.57	0.00	21,711.57	0.00	0.00	0.00
599-9023	School Safety Grant OFCC FY23	88,776.44	0.00	0.00	0.00	88,776.44	0.00	0.00	0.00

Grand Total **\$ 43,325,691.38 \$ 4,913,303.28 \$ 38,661,645.33 \$ 10,591,333.82 \$ 41,343,276.29 \$ 40,644,060.42 \$ 7,070,089.35 \$ 33,573,971.07**

Start Date: 11/01/2024 End Date: 11/30/2024

LEBANON CITY SCHOOL DISTRICT

Reference Number	Check Number Type I	ate Name	Vendor # Status	Reconcile Date Void Date	Amount
50789	192380 ACCOUNTS_PAYA 11/12/2 BLE	2024 RUMPKE OF OHIO INC.	804873 VOID	11/13/2024	\$ 0.00
50956	192382 ACCOUNTS_PAYA 11/14/2 BLE		20330 RECONCILED	11/30/2024	133.10
50898	192383 ACCOUNTS_PAYA 11/14/2 BLE		20520 RECONCILED	11/30/2024	6.47
50852	192384 ACCOUNTS_PAYA 11/14/2 BLE	2024 BRAINPOP, LLC	20804 RECONCILED	11/30/2024	16,575.00
50824	192385 ACCOUNTS_PAYA 11/14/2 BLE	2024 BSN SPORTS , LLC	20920 RECONCILED	11/30/2024	4,166.31
50924	192386 ACCOUNTS_PAYA 11/14/2 BLE		20934 RECONCILED	11/30/2024	625.00
50841	192387 ACCOUNTS_PAYA 11/14/2 BLE		21110 RECONCILED	11/30/2024	50.00
50909	192388 ACCOUNTS_PAYA 11/14/2 BLE	BUTLER; SCOTT	21137 RECONCILED	11/30/2024	202.41
50912	192389 ACCOUNTS_PAYA 11/14/2 BLE	2024 CDW GOVERNMENT INC.	30015 RECONCILED	11/30/2024	1,287.78
50864	192390 ACCOUNTS_PAYA 11/14/2 BLE		30760 RECONCILED	11/30/2024	1,458.57
50809	192391 ACCOUNTS_PAYA 11/14/2 BLE		30810 RECONCILED	11/30/2024	248.43
50800	192392 ACCOUNTS_PAYA 11/14/2 BLE	2024 THE CITY OF LEBANON	30840 RECONCILED	11/30/2024	69,180.42
50938	192393 ACCOUNTS_PAYA 11/14/2 BLE	2024 THE CITY OF LEBANON	30841 RECONCILED	11/30/2024	552.50
50917	192394 ACCOUNTS_PAYA 11/14/2 BLE		30926 RECONCILED	11/30/2024	322.64
50875	192395 ACCOUNTS_PAYA 11/14/2 BLE	2024 COUNTRYSIDE YMCA	31487 RECONCILED	11/30/2024	1,595.40
50865	192396 ACCOUNTS_PAYA 11/14/2 BLE		31760 RECONCILED	11/30/2024	82.47
50945	192397 ACCOUNTS_PAYA 11/14/2 BLE		40012 RECONCILED	11/30/2024	352.00
50871	192398 ACCOUNTS_PAYA 11/14/2 BLE	2024 DELL MARKETING L.P.	40323 RECONCILED	11/30/2024	945.86
50802	192399 ACCOUNTS_PAYA 11/14/2 BLE		50555 RECONCILED	11/30/2024	1,337.39
50806	192400 ACCOUNTS_PAYA 11/14/2 BLE	2024 ENNIS BRITTON CO, LPA	50660 RECONCILED	11/30/2024	3,391.95
50797	192401 ACCOUNTS_PAYA 11/14/2 BLE		70449 RECONCILED	11/30/2024	31,846.49
50832	192402 ACCOUNTS_PAYA 11/14/2 BLE		70530 RECONCILED	11/30/2024	24.22
50860	192403 ACCOUNTS_PAYA 11/14/2		80055 RECONCILED	11/30/2024	91.70

Start Date: 11/01/2024 End Date: 11/30/2024

LEBANON CITY SCHOOL DISTRICT

Reference Number	Check Number Type D	ate Name	Vendor # Status	Reconcile Date Void Date	Amount
	BLE	CORPORATION			
50913	192404 ACCOUNTS_PAYA 11/14/2 BLE	024 HAMILTON COUNTY ESC	80138 RECONCILED	11/30/2024	\$ 950.00
50878	192405 ACCOUNTS_PAYA 11/14/2 BLE		80813 RECONCILED	11/30/2024	1,318.00
50814	192406 ACCOUNTS_PAYA 11/14/2 BLE	024 HOME DEPOT CREDIT SERVICES	80907 RECONCILED	11/30/2024	72.74
50853	192407 ACCOUNTS_PAYA 11/14/2 BLE	024 HOPEWELL JR. SCHOOL	80952 RECONCILED	11/30/2024	300.00
50903	192408 ACCOUNTS_PAYA 11/14/2 BLE		110442 RECONCILED	11/30/2024	202.50
50849	192409 ACCOUNTS_PAYA 11/14/2 BLE	024 KROGER CO.	110545 RECONCILED	11/30/2024	2,369.31
50817	192410 ACCOUNTS_PAYA 11/14/2 BLE	024 LANGDON; RHADENE	120135 OUTSTANDING		96.84
50818	192411 ACCOUNTS_PAYA 11/14/2 BLE	024 KOI AUTO PARTS	120430 RECONCILED	11/30/2024	673.75
50857	192412 ACCOUNTS_PAYA 11/14/2 BLE	024 COLEMAN; JENNIFER	121078 RECONCILED	11/30/2024	157.50
50868	192413 ACCOUNTS_PAYA 11/14/2 BLE	024 LOWE'S	121095 RECONCILED	11/30/2024	1,025.62
50815	192414 ACCOUNTS_PAYA 11/14/2 BLE	024 HOUGHTON MIFFLIN	130125 RECONCILED	11/30/2024	1,254.75
50827	192415 ACCOUNTS_PAYA 11/14/2 BLE	024 MINUTEMAN PRESS	131320 RECONCILED	11/30/2024	67.50
50899	192416 ACCOUNTS_PAYA 11/14/2 BLE	024 MODERN OFFICE METHODS	131480 RECONCILED	11/30/2024	7,321.37
50897	192417 ACCOUNTS_PAYA 11/14/2 BLE	024 O.A.S.B.O.	150112 RECONCILED	11/30/2024	275.00
50930	192418 ACCOUNTS_PAYA 11/14/2 BLE	024 OHIO NORTHERN UNIVERSITY	150240 RECONCILED	11/30/2024	600.00
50959	192419 ACCOUNTS_PAYA 11/14/2 BLE	024 PALMER; LORI	160043 OUTSTANDING		4.68
50796	192420 ACCOUNTS_PAYA 11/14/2 BLE	024 PHILLIPS SUPPLY CO.	160320 RECONCILED	11/30/2024	17,083.02
50867	192421 ACCOUNTS_PAYA 11/14/2 BLE	024 PLAYGROUND EQUIPMENT SERVICES	160455 RECONCILED	11/30/2024	10,290.00
50833	192422 ACCOUNTS_PAYA 11/14/2 BLE	024 RYDALCH; JANIS	180840 RECONCILED	11/30/2024	82.61
50941	192423 ACCOUNTS_PAYA 11/14/2 BLE	024 ELEMENTS IV INTERIORS	190280 RECONCILED	11/30/2024	1,153.26
50943	192424 ACCOUNTS_PAYA 11/14/2 BLE		190290 RECONCILED	11/30/2024	173.94
50902	192425 ACCOUNTS_PAYA 11/14/2 BLE	CORPORATION	190388 RECONCILED of 19	11/30/2024	1,004.05

Start Date: 11/01/2024 End Date: 11/30/2024

LEBANON CITY SCHOOL DISTRICT

Reference Number	Check Number Type Da	te Name	Vendor # Status	Reconcile Date Void Date	Amount
50805	192426 ACCOUNTS_PAYA 11/14/20 BLE	24 GREENE; CASEY	190500 RECONCILED	11/30/2024	\$ 348.00
50862	192427 ACCOUNTS_PAYA 11/14/20 BLE	224 STIGLER SUPPLY CO.	191859 RECONCILED	11/30/2024	511.87
50919	192428 ACCOUNTS_PAYA 11/14/20 BLE		192239 OUTSTANDING		300.00
50891	192429 ACCOUNTS_PAYA 11/14/20 BLE		200190 RECONCILED	11/30/2024	330.45
50885	192430 ACCOUNTS_PAYA 11/14/20 BLE		200392 RECONCILED	11/30/2024	170.00
50905	192431 ACCOUNTS_PAYA 11/14/20 BLE		200559 RECONCILED	11/30/2024	446.83
50889	192432 ACCOUNTS_PAYA 11/14/20 BLE	VERTICAL SYSTEMS ELEVATOR	220162 RECONCILED	11/30/2024	540.71
50825	192433 ACCOUNTS_PAYA 11/14/20 BLE		220900 RECONCILED	11/30/2024	1,221.75
50877	192434 ACCOUNTS_PAYA 11/14/20 BLE	224 WARREN COUNTY CAREER CENTER	230190 OUTSTANDING		640.00
50821	192435 ACCOUNTS_PAYA 11/14/20 BLE		230196 RECONCILED	11/30/2024	439,293.35
50823	192436 ACCOUNTS_PAYA 11/14/20 BLE		560285 RECONCILED	11/30/2024	160.00
50872	192437 ACCOUNTS_PAYA 11/14/20 BLE	_	676001 OUTSTANDING		62.49
50854	192438 ACCOUNTS_PAYA 11/14/20 BLE		801793 OUTSTANDING		301.42
50874	192439 ACCOUNTS_PAYA 11/14/20 BLE		801796 RECONCILED	11/30/2024	800.00
50866	192440 ACCOUNTS_PAYA 11/14/20 BLE		801930 RECONCILED	11/30/2024	121.70
50951	192441 ACCOUNTS_PAYA 11/14/20 BLE		802092 RECONCILED	11/30/2024	7.00
50934	192442 ACCOUNTS_PAYA 11/14/20 BLE		802116 RECONCILED	11/30/2024	729.44
50826	192443 ACCOUNTS_PAYA 11/14/20 BLE		802356 RECONCILED	11/30/2024	854.00
50835	192444 ACCOUNTS_PAYA 11/14/20 BLE		802545 OUTSTANDING		83.18
50845	192445 ACCOUNTS_PAYA 11/14/20 BLE		802566 RECONCILED	11/30/2024	160.00
50812	192446 ACCOUNTS_PAYA 11/14/20 BLE	24 KLOSTERMAN BAKING COMPANY	803558 RECONCILED	11/30/2024	2,521.60
50793	192447 ACCOUNTS_PAYA 11/14/20 BLE	W.R. HACKETT, INC.	804035 RECONCILED	11/30/2024	9,844.75

Start Date: 11/01/2024 End Date: 11/30/2024

LEBANON CITY SCHOOL DISTRICT

Reference Number	Check Number Type	Date Name	Vendor # Status	Reconcile Date Void Date	Amount
50830	192448 ACCOUNTS_PAYA 11, BLE	/14/2024 EDUCATIONAL SERVICE CENT	804135 RECONCILED	11/30/2024	\$ 750.00
50931	192449 ACCOUNTS_PAYA 11, BLE		804156 RECONCILED	11/30/2024	3,039.20
50942	192450 ACCOUNTS_PAYA 11, BLE		804161 RECONCILED	11/30/2024	180.00
50953	192451 ACCOUNTS_PAYA 11, BLE	/14/2024 AWARDS OF EXCELLENCE	804212 RECONCILED	11/30/2024	160.00
50844	192452 ACCOUNTS_PAYA 11, BLE		804458 RECONCILED	11/30/2024	470.00
50893	192453 ACCOUNTS_PAYA 11, BLE			11/30/2024	24,435.76
50837	192454 ACCOUNTS_PAYA 11, BLE	/14/2024 GRAINGER	804685 RECONCILED	11/30/2024	588.20
50807	192455 ACCOUNTS_PAYA 11, BLE	/14/2024 RUMPKE OF OHIO INC.	804873 RECONCILED	11/30/2024	1,172.70
50808	192456 ACCOUNTS_PAYA 11, BLE		NI 804878 RECONCILED	11/30/2024	380.00
50908	192457 ACCOUNTS_PAYA 11, BLE	/14/2024 HERSHEY CREAMERY COMPANY	804945 RECONCILED	11/30/2024	1,596.24
50958	192458 ACCOUNTS_PAYA 11, BLE		805272 RECONCILED	11/30/2024	494.40
50816	192459 ACCOUNTS_PAYA 11, BLE		805845 RECONCILED	11/30/2024	19,956.20
50948	192460 ACCOUNTS_PAYA 11, BLE		805953 RECONCILED	11/30/2024	5,810.00
50925	192461 ACCOUNTS_PAYA 11, BLE		R 806236 RECONCILED	11/30/2024	1,110.00
50946	192462 ACCOUNTS_PAYA 11, BLE		O 806489 RECONCILED	11/30/2024	52.22
50937	192463 ACCOUNTS_PAYA 11, BLE	/14/2024 CUSTOM INK	806500 RECONCILED	11/30/2024	2,154.63
50932	192464 ACCOUNTS_PAYA 11, BLE	/14/2024 ENSMAN; JENNIFER	806717 RECONCILED	11/30/2024	55.00
50838	192465 ACCOUNTS_PAYA 11, BLE		806880 RECONCILED	11/30/2024	42,669.00
50954	192466 ACCOUNTS_PAYA 11, BLE		807069 OUTSTANDING		599.00
50894	192467 ACCOUNTS_PAYA 11, BLE	/14/2024 BIERKAN; MARI	X 807098 RECONCILED	11/30/2024	244.90
50955	192468 ACCOUNTS_PAYA 11, BLE	/14/2024 HTG	807157 RECONCILED	11/30/2024	1,210.20
50813	192469 ACCOUNTS_PAYA 11, BLE	/14/2024 HAUER MUSIC	807434 RECONCILED	11/30/2024	346.25
50911	192470 ACCOUNTS_PAYA 11, BLE	/14/2024 COCA COLA BOTTLING CO.	807475 RECONCILED 4 of 19	11/30/2024	14,040.00

Start Date: 11/01/2024 End Date: 11/30/2024

LEBANON CITY SCHOOL DISTRICT

Reference Number	Check Number Type Date	e Name	Vendor # Status	Reconcile Date Void Date	Amount
50829	192471 ACCOUNTS_PAYA 11/14/202 BLE	24 SUNRISE COOPERATIVE INC.	807482 RECONCILED	11/30/2024	\$ 977.29
50822	192472 ACCOUNTS_PAYA 11/14/202 BLE		807828 RECONCILED	11/30/2024	49.18
50895	192473 ACCOUNTS_PAYA 11/14/202 BLE	4 WILSON; RONNIE	807842 OUTSTANDING		120.00
50819	192474 ACCOUNTS_PAYA 11/14/202 BLE	24 O'CONNELL, KELLY	807873 RECONCILED	11/30/2024	59.90
50839	192475 ACCOUNTS_PAYA 11/14/202 BLE	4 PITNEY BOWES GLOBAL FINANCIAL	807881 RECONCILED	11/30/2024	863.73
50900	192476 ACCOUNTS_PAYA 11/14/202 BLE	4 FLINT; AMY	808116 RECONCILED	11/30/2024	19.21
50926	192477 ACCOUNTS_PAYA 11/14/202 BLE	24 EAST MAIN PRODUCTIONS	808122 RECONCILED	11/30/2024	135.00
50847	192478 ACCOUNTS_PAYA 11/14/202 BLE	24 OHIO CAT	808222 RECONCILED	11/30/2024	383.06
50890	192479 ACCOUNTS_PAYA 11/14/202 BLE	4 THEMES & VARIATIONS	808343 OUTSTANDING		200.00
50929	192480 ACCOUNTS_PAYA 11/14/202 BLE	4 DEBRA-KUEMPEL	808405 RECONCILED	11/30/2024	779.64
50831	192481 ACCOUNTS_PAYA 11/14/202 BLE	24 BUSINESS PROFESSIONALS	808478 OUTSTANDING		1,000.00
50882	192482 ACCOUNTS_PAYA 11/14/202 BLE		808479 RECONCILED	11/30/2024	360.00
50803	192483 ACCOUNTS_PAYA 11/14/202 BLE		808480 RECONCILED	11/30/2024	350.00
50939	192484 ACCOUNTS_PAYA 11/14/202 BLE	24 AGParts Worldwide	808482 RECONCILED	11/30/2024	823.50
50883	192485 ACCOUNTS_PAYA 11/14/202 BLE	24 IXL LEARNING INC	808568 RECONCILED	11/30/2024	8,312.50
50795	192486 ACCOUNTS_PAYA 11/14/202 BLE	24 COMMERCIAL PARTS & SERVICE	808635 RECONCILED	11/30/2024	358.23
50799	192487 ACCOUNTS_PAYA 11/14/202 BLE		808695 RECONCILED	11/30/2024	11,086.16
50791	192488 ACCOUNTS_PAYA 11/14/202 BLE		808724 RECONCILED	11/30/2024	2,916.00
50952	192489 ACCOUNTS_PAYA 11/14/202 BLE		808734 RECONCILED	11/30/2024	17,772.72
50820	192490 ACCOUNTS_PAYA 11/14/202 BLE	24 SOUTHWEST OHIO COUNCIL	808737 RECONCILED	11/30/2024	27,356.63
50801	192491 ACCOUNTS_PAYA 11/14/202 BLE		808743 RECONCILED	11/30/2024	37.00

Start Date: 11/01/2024 End Date: 11/30/2024

LEBANON CITY SCHOOL DISTRICT

Reference Number	Check Number Type Date	Name	Vendor # Status	Reconcile Date Void Date	Amount
50794	192492 ACCOUNTS_PAYA 11/14/2024 BLE	KESSLER; KARL	808797 RECONCILED	11/30/2024	\$ 435.00
50944	192493 ACCOUNTS_PAYA 11/14/2024 BLE	QBS LLC	808908 RECONCILED	11/30/2024	318.00
50914	192494 ACCOUNTS_PAYA 11/14/2024 BLE	REITER DAIRY	809091 RECONCILED	11/30/2024	3,213.94
50804	192495 ACCOUNTS_PAYA 11/14/2024 BLE	KEITH PANTLING	809109 RECONCILED	11/30/2024	469.12
50940	192496 ACCOUNTS_PAYA 11/14/2024 BLE	AFFORDABLE LANGUAGE SERVICES	809194 RECONCILED	11/30/2024	42.50
50879	192497 ACCOUNTS_PAYA 11/14/2024 BLE	GENERATION GENIUS INC	809198 RECONCILED	11/30/2024	2,990.00
50892	192498 ACCOUNTS_PAYA 11/14/2024 BLE	SCHOOL SPECIALTY LLC	809420 OUTSTANDING		747.90
50811	192499 ACCOUNTS_PAYA 11/14/2024 BLE	ALCOR SUPPLY COMPANY	809425 RECONCILED	11/30/2024	4,234.30
50910	192500 ACCOUNTS_PAYA 11/14/2024 BLE	THE LOCKER ROOM	809440 RECONCILED	11/30/2024	1,596.00
50861	192501 ACCOUNTS_PAYA 11/14/2024 BLE	AVID SIGNS PLUS LLC.	809483 RECONCILED	11/30/2024	875.00
50863	192502 ACCOUNTS_PAYA 11/14/2024 BLE	Davidson; Jill	809517 RECONCILED	11/30/2024	199.00
50947	192503 ACCOUNTS_PAYA 11/14/2024 BLE	S&S SCHOOL BUS SEATS AND PARTS	809582 RECONCILED	11/30/2024	581.98
50810	192504 ACCOUNTS_PAYA 11/14/2024 BLE	NEIGHBORHOOD BRIDGES	809623 RECONCILED	11/30/2024	35.00
50887	192505 ACCOUNTS_PAYA 11/14/2024 BLE	AMERICAN SCHOOL COUNSELOR	809654 RECONCILED	11/30/2024	198.00
50843	192506 ACCOUNTS_PAYA 11/14/2024 BLE	VARSITY SPIRIT	809661 RECONCILED	11/30/2024	7.70
50949	192507 ACCOUNTS_PAYA 11/14/2024 BLE	WORLD FUEL SERVICES INC.	809664 RECONCILED	11/30/2024	21,266.77
50856	192508 ACCOUNTS_PAYA 11/14/2024 BLE	PRODIGY BUILDING SOLUTIONS LLC	809773 RECONCILED	11/30/2024	120,000.00
50792	192509 ACCOUNTS_PAYA 11/14/2024 BLE	INCIDENT IQ LLC	809788 RECONCILED	11/30/2024	7,918.56
50901	192510 ACCOUNTS_PAYA 11/14/2024 BLE	CINCINNATI OCCUPATIONAL THERAPY INSTITUTE	809884 RECONCILED	11/30/2024	425.00
50927	192511 ACCOUNTS_PAYA 11/14/2024 BLE	JESSE SLUSHER	809906 RECONCILED	11/30/2024	3,850.00
50850	192512 ACCOUNTS_PAYA 11/14/2024 BLE	THE CHILDREN'S HOME OF	809940 RECONCILED	11/30/2024	8,589.00

Start Date: 11/01/2024 End Date: 11/30/2024

LEBANON CITY SCHOOL DISTRICT

Reference Number	Check Number Type Date	e Name	Vendor # Status	Reconcile Date Void Date	Amount
		CINCINNATI OHIO			
50888	192513 ACCOUNTS_PAYA 11/14/202 BLE	4 CINCINNATI HILLS CHRISTIAN ACADEMY	809947 OUTSTANDING		\$ 250.00
50921	192514 ACCOUNTS_PAYA 11/14/202 BLE		809949 OUTSTANDING		216.85
50886	192515 ACCOUNTS_PAYA 11/14/202 BLE	4 OHIO SCHOLAR TRANSPORT	809952 RECONCILED	11/30/2024	45,836.00
50846	192516 ACCOUNTS_PAYA 11/14/202 BLE		809955 RECONCILED	11/30/2024	250.00
50880	192517 ACCOUNTS_PAYA 11/14/202 BLE		809958 RECONCILED	11/30/2024	970.00
50918	192518 ACCOUNTS_PAYA 11/14/202 BLE		810089 OUTSTANDING		240.00
50884	192519 ACCOUNTS_PAYA 11/14/202 BLE	4 JESSICA CLARK	810126 RECONCILED	11/30/2024	31.74
50798	192520 ACCOUNTS_PAYA 11/14/202 BLE	4 BRICKER GRAYDON LLP	810148 RECONCILED	11/30/2024	718.50
50920	192521 ACCOUNTS_PAYA 11/14/202 BLE		810166 RECONCILED	11/30/2024	1,439.60
50933	192522 ACCOUNTS_PAYA 11/14/202 BLE	4 CHASE	810177 RECONCILED	11/30/2024	326,593.00
50950	192523 ACCOUNTS_PAYA 11/14/202 BLE	4 CALVIN FACKRELL	810254 OUTSTANDING		2,000.00
50842	192524 ACCOUNTS_PAYA 11/14/202 BLE		810289 RECONCILED	11/30/2024	148.38
50834	192525 ACCOUNTS_PAYA 11/14/202 BLE	4 HEATHERWOODE GOLF CLUB	810361 OUTSTANDING		19.14
50928	192526 ACCOUNTS_PAYA 11/14/202 BLE	4 MU TRACK & FIELD	810449 OUTSTANDING		400.00
50957	192527 ACCOUNTS_PAYA 11/14/202 BLE		810476 RECONCILED	11/30/2024	450.00
50836	192528 ACCOUNTS_PAYA 11/14/202 BLE		810563 RECONCILED	11/30/2024	10,729.65
50916	192529 ACCOUNTS_PAYA 11/14/202 BLE		810577 RECONCILED	11/30/2024	5,465.25
50858	192530 ACCOUNTS_PAYA 11/14/202 BLE	•	810578 RECONCILED	11/30/2024	2,571.28
50873	192531 ACCOUNTS_PAYA 11/14/202 BLE		810579 RECONCILED	11/30/2024	340.71
50869	192532 ACCOUNTS_PAYA 11/14/202 BLE	*	810592 RECONCILED	11/30/2024	104.43
50859	192533 ACCOUNTS_PAYA 11/14/202 BLE	4 HENDERSON TURF	810627 RECONCILED	11/30/2024	500.00

Start Date: 11/01/2024 End Date: 11/30/2024

LEBANON CITY SCHOOL DISTRICT

Amount	Reconcile Date Void Date	Vendor # Status	Name	neck Number Type Date	eference Number Che
			COMMERCIAL SOD AND SEED		
\$ 400.0		810632 OUTSTANDING	CALEB PATTON	192534 ACCOUNTS_PAYA 11/14/2024 BLE	50828
1,999.8	11/30/2024	810647 RECONCILED	G & J PEPSI-COLA BOTTLING	192535 ACCOUNTS_PAYA 11/14/2024 BLE	50904
80.0	11/30/2024	810657 RECONCILED	KARA PATTERSON	192536 ACCOUNTS_PAYA 11/14/2024 BLE	50881
200.0	11/30/2024	810668 RECONCILED	TREVOR BOTTLES	192537 ACCOUNTS_PAYA 11/14/2024 BLE	50851
221.3	11/30/2024	810681 RECONCILED	JULIA FENNEN	192538 ACCOUNTS_PAYA 11/14/2024 BLE	50870
999.0		810686 OUTSTANDING	PROJECT READ AI INC	192539 ACCOUNTS_PAYA 11/14/2024 BLE	50907
150.0		810694 OUTSTANDING	MATH FOR LOVE	192540 ACCOUNTS_PAYA 11/14/2024 BLE	50936
4,633.2	11/30/2024	810695 RECONCILED	NEWPATH CHILD & FAMILY SOLUTIONS	192541 ACCOUNTS_PAYA 11/14/2024 BLE	50906
69.8	11/30/2024	810696 RECONCILED	EMILY WILLIAMS	192542 ACCOUNTS_PAYA 11/14/2024 BLE	50922
65.0	11/30/2024	810711 RECONCILED	ANDREW RENNER	192543 ACCOUNTS_PAYA 11/14/2024 BLE	50896
130.0		810717 OUTSTANDING	AVA LONG	192544 ACCOUNTS_PAYA 11/14/2024 BLE	50840
120.0	11/30/2024	810718 RECONCILED	BOB TUCKER	192545 ACCOUNTS_PAYA 11/14/2024 BLE	50923
80.0	11/30/2024	810721 RECONCILED	ELIZABETH SEEVERS	192546 ACCOUNTS_PAYA 11/14/2024 BLE	50855
1,080.8	11/30/2024	810722 RECONCILED	STEVE WEISS MUSIC INC	192547 ACCOUNTS_PAYA 11/14/2024 BLE	50848
36.0	11/30/2024	810724 RECONCILED	SUSAN MILLER	192548 ACCOUNTS_PAYA 11/14/2024 BLE	50915
147.0	11/30/2024	810050 RECONCILED	NATIONWIDE HOTEL AND	192551 ACCOUNTS_PAYA 11/20/2024 BLE	50979
147.0	11/30/2024	810050 RECONCILED	NATIONWIDE HOTEL AND	192552 ACCOUNTS_PAYA 11/20/2024 BLE	50981
147.0	11/30/2024	810050 RECONCILED	NATIONWIDE HOTEL AND	192553 ACCOUNTS_PAYA 11/20/2024 BLE	50980
147.0	11/30/2024	810050 RECONCILED	NATIONWIDE HOTEL AND	192554 ACCOUNTS_PAYA 11/20/2024 BLE	50982
89.0		10097 OUTSTANDING	ASCD	192555 ACCOUNTS_PAYA 11/21/2024 BLE	51052
3,727.5	11/30/2024	20804 RECONCILED	BRAINPOP, LLC	192556 ACCOUNTS_PAYA 11/21/2024 BLE	51084
6,510.0		20920 OUTSTANDING	BSN SPORTS , LLC	192557 ACCOUNTS_PAYA 11/21/2024 BLE	51029
123.9	11/30/2024	20934 RECONCILED	BUCKEYE POWER	192558 ACCOUNTS_PAYA 11/21/2024	51086

Start Date: 11/01/2024 End Date: 11/30/2024

LEBANON CITY SCHOOL DISTRICT

Reference Number Cl	heck Number Type Date	Name	Vendor # Status	Reconcile Date Void Date	Amount
	BLE	SALES CO. INC.			
51076	192559 ACCOUNTS_PAYA 11/21/2024 BLE	BUTLER; SCOTT	21137 RECONCILED	11/30/2024	\$ 114.23
51039	192560 ACCOUNTS_PAYA 11/21/2024 BLE	CDW GOVERNMENT INC.	30015 OUTSTANDING		179.94
50997	192561 ACCOUNTS_PAYA 11/21/2024 BLE	CAROLINA BIOLOGICAL SUPPLY CO.	30187 RECONCILED	11/30/2024	228.36
50983	192562 ACCOUNTS_PAYA 11/21/2024 BLE	DUKE ENERGY PAYMENT PROCESSING	30760 OUTSTANDING		2,911.59
50993	192563 ACCOUNTS_PAYA 11/21/2024 BLE	DALTON; BRIAN	40055 RECONCILED	11/30/2024	101.01
51040	192564 ACCOUNTS_PAYA 11/21/2024 BLE	DELL MARKETING L.P.	40323 RECONCILED	11/30/2024	735.26
51068	192565 ACCOUNTS_PAYA 11/21/2024 BLE	U.S. BANK	50555 OUTSTANDING		63.85
50996	192566 ACCOUNTS_PAYA 11/21/2024 BLE	GOPHER SPORT	70430 RECONCILED	11/30/2024	876.55
51008	192567 ACCOUNTS_PAYA 11/21/2024 BLE	GORDON FOOD SERVICE	70449 RECONCILED	11/30/2024	11,576.47
51095	192568 ACCOUNTS_PAYA 11/21/2024 BLE	HIGH AIMS CONSORTIUM	70610 RECONCILED	11/30/2024	4,500.00
51088	192569 ACCOUNTS_PAYA 11/21/2024 BLE	HAMILTON COUNTY ESC	80138 RECONCILED	11/30/2024	5,770.00
51014	192570 ACCOUNTS_PAYA 11/21/2024 BLE	HOME DEPOT CREDIT SERVICES	80907 OUTSTANDING		1,276.98
50989	192571 ACCOUNTS_PAYA 11/21/2024 BLE	CONTROLS CENTER INC	100290 RECONCILED	11/30/2024	71.18
51033	192572 ACCOUNTS_PAYA 11/21/2024 BLE	KOCH REFRIGERATION CO.	110442 RECONCILED	11/30/2024	1,200.62
50984	192573 ACCOUNTS_PAYA 11/21/2024 BLE	KROGER CO.	110545 RECONCILED	11/30/2024	171.79
51012	192574 ACCOUNTS_PAYA 11/21/2024 BLE	LEBANON LAROSA'S	120178 RECONCILED	11/30/2024	264.00
51007	192575 ACCOUNTS_PAYA 11/21/2024 BLE	LEBANON HIGH SCHOOL	120630 OUTSTANDING		180.00
51060	192576 ACCOUNTS_PAYA 11/21/2024 BLE	MODERN OFFICE METHODS	131480 RECONCILED	11/30/2024	642.85
50988	192577 ACCOUNTS_PAYA 11/21/2024 BLE	MONTGOMERY COUNTY	131520 RECONCILED	11/30/2024	52,659.19
51065	192578 ACCOUNTS_PAYA 11/21/2024 BLE	SCANTRON CORPORATION	140041 RECONCILED	11/30/2024	736.00
51035	192579 ACCOUNTS_PAYA 11/21/2024 BLE	NORWOOD HARDWARE &	140470 RECONCILED	11/30/2024	63.00

Start Date: 11/01/2024 End Date: 11/30/2024

LEBANON CITY SCHOOL DISTRICT

Reference Number	Check Number Type Date	Name	Vendor # Status	Reconcile Date Void Date	Amount
		SUPPLY CO.			
51023	192580 ACCOUNTS_PAYA 11/21/2024 BLE	PHILLIPS SUPPLY CO.	160320 RECONCILED	11/30/2024	\$ 532.31
51044	192581 ACCOUNTS_PAYA 11/21/2024 BLE	PLATTENBURG & ASSOCIATES INC.	160449 RECONCILED	11/30/2024	600.00
51078	192582 ACCOUNTS_PAYA 11/21/2024 BLE	ELEMENTS IV INTERIORS	190280 RECONCILED	11/30/2024	1,296.60
51038	192583 ACCOUNTS_PAYA 11/21/2024 BLE	SCHOLASTIC INC.	190290 RECONCILED	11/30/2024	734.21
51054	192584 ACCOUNTS_PAYA 11/21/2024 BLE	STIGLER SUPPLY CO.	191859 OUTSTANDING		324.76
51080	192585 ACCOUNTS_PAYA 11/21/2024 BLE	SYCAMORE COMMUNITY SCHOOLS	192239 OUTSTANDING		275.00
51010	192586 ACCOUNTS_PAYA 11/21/2024 BLE	TROPHY AWARDS	200559 RECONCILED	11/30/2024	668.41
51000	192587 ACCOUNTS_PAYA 11/21/2024 BLE	VAUGHN; KATHY	220115 OUTSTANDING		103.66
51094	192588 ACCOUNTS_PAYA 11/21/2024 BLE	VERTICAL SYSTEMS ELEVATOR	220162 RECONCILED	11/30/2024	705.50
51057	192589 ACCOUNTS_PAYA 11/21/2024 BLE	CAPITAL ONE	220900 OUTSTANDING		448.65
51045	192590 ACCOUNTS_PAYA 11/21/2024 BLE	WALSWORTH PUBLISHING CO.	220960 RECONCILED	11/30/2024	5,578.56
51022	192591 ACCOUNTS_PAYA 11/21/2024 BLE	WARREN COUNTY WATER AND SEWER	230597 RECONCILED	11/30/2024	2,012.42
51059	192592 ACCOUNTS_PAYA 11/21/2024 BLE	TREASURER OF STATE	520037 OUTSTANDING		1,004.50
51066	192593 ACCOUNTS_PAYA 11/21/2024 BLE	MIDDLETOWN CITY SCHOOL DIST.	610992 RECONCILED	11/30/2024	2,866.92
51026	192594 ACCOUNTS_PAYA 11/21/2024 BLE	LHS AFTER-PROM COMMITTEE	802013 OUTSTANDING		6,500.00
50994	192595 ACCOUNTS_PAYA 11/21/2024 BLE	J.W. PEPPER & SON INC.	802092 RECONCILED	11/30/2024	50.85
51041	192596 ACCOUNTS_PAYA 11/21/2024 BLE	Daniel; Tiffany	802133 OUTSTANDING		454.77
51002	192597 ACCOUNTS_PAYA 11/21/2024 BLE	PERFECTION LEARNING	802134 RECONCILED	11/30/2024	103.13
51062	192598 ACCOUNTS_PAYA 11/21/2024 BLE	SCHNEIDER ELECTRIC	802356 OUTSTANDING		2,000.00
51030	192599 ACCOUNTS_PAYA 11/21/2024 BLE	LEARNING A-Z	802419 RECONCILED	11/30/2024	4,718.00
51011	192600 ACCOUNTS_PAYA 11/21/2024 BLE	WPS	803528 OUTSTANDING		130.00
51046	192601 ACCOUNTS_PAYA 11/21/2024	KLOSTERMAN	803558 RECONCILED of 19	11/30/2024	341.50

Start Date: 11/01/2024 End Date: 11/30/2024

LEBANON CITY SCHOOL DISTRICT

Reference Number	Check Number Type Da	ate Name	Vendor # Status	Reconcile Date Void Date	Amount
	BLE	BAKING COMPANY			
51025	192602 ACCOUNTS_PAYA 11/21/2 BLE		803563 OUTSTANDING		\$ 149.99
50990	192603 ACCOUNTS_PAYA 11/21/2 BLE	024 JS LANGUAGES LLC	803721 RECONCILED	11/30/2024	2,089.70
51061	192604 ACCOUNTS_PAYA 11/21/2 BLE	024 W.R. HACKETT, INC.	804035 RECONCILED	11/30/2024	3,903.25
51081	192605 ACCOUNTS_PAYA 11/21/2 BLE	024 AWARDS OF EXCELLENCE	804212 RECONCILED	11/30/2024	24.00
50992	192606 ACCOUNTS_PAYA 11/21/2 BLE		804272 RECONCILED	11/30/2024	112.56
51042	192607 ACCOUNTS_PAYA 11/21/2 BLE	024 Butler, Ray	804589 RECONCILED	11/30/2024	750.00
51092	192608 ACCOUNTS_PAYA 11/21/2 BLE	024 BUTLER CO. ESC	804648 RECONCILED	11/30/2024	1,400.00
51048	192609 ACCOUNTS_PAYA 11/21/2 BLE	024 GRAINGER	804685 RECONCILED	11/30/2024	1,252.19
51016	192610 ACCOUNTS_PAYA 11/21/2 BLE	024 RUMPKE OF OHIO INC.	804873 RECONCILED	11/30/2024	1,668.00
50974	192611 ACCOUNTS_PAYA 11/21/2 BLE		804873 RECONCILED	11/30/2024	7,885.18
51006	192612 ACCOUNTS_PAYA 11/21/2 BLE		804945 RECONCILED	11/30/2024	181.92
51085	192613 ACCOUNTS_PAYA 11/21/2 BLE		805433 OUTSTANDING		300.00
51032	192614 ACCOUNTS_PAYA 11/21/2 BLE		805452 OUTSTANDING		210.00
51027	192615 ACCOUNTS_PAYA 11/21/2 BLE		805512 RECONCILED	11/30/2024	1,289.00
50995	192616 ACCOUNTS_PAYA 11/21/2 BLE		805513 RECONCILED	11/30/2024	46.25
51058	192617 ACCOUNTS_PAYA 11/21/2 BLE		805532 RECONCILED	11/30/2024	1,963.00
51074	192618 ACCOUNTS_PAYA 11/21/2 BLE		805593 RECONCILED	11/30/2024	749.40
51064	192619 ACCOUNTS_PAYA 11/21/2 BLE	024 MCGRAW-HILL SCHOOL EDUCATION	806332 RECONCILED	11/30/2024	32.54
50991	192620 ACCOUNTS_PAYA 11/21/2 BLE		806826 OUTSTANDING		315.92
51017	192621 ACCOUNTS_PAYA 11/21/2 BLE		806880 OUTSTANDING		295.00
51019	192622 ACCOUNTS_PAYA 11/21/2 BLE		806928 OUTSTANDING		110.65
51083	192623 ACCOUNTS_PAYA 11/21/2		806940 OUTSTANDING		75.00

Start Date: 11/01/2024 End Date: 11/30/2024

LEBANON CITY SCHOOL DISTRICT

Reference Number Ch	eck Number Type Date	Name	Vendor # Status	Reconcile Date Void I	Date Amount
	BLE	ANDREA	,		
51093	192624 ACCOUNTS_PAYA 11/21/2024 BLE	HALE; CLAIRE	806984 RECONCILED	11/30/2024	\$ 123.23
51047	192625 ACCOUNTS_PAYA 11/21/2024 BLE	HTG	807157 RECONCILED	11/30/2024	1,616.57
51021	192626 ACCOUNTS_PAYA 11/21/2024 BLE	SUNRISE COOPERATIVE INC.	807482 RECONCILED	11/30/2024	211.99
51043	192627 ACCOUNTS_PAYA 11/21/2024 BLE	SHARP ELECTRONICS CORP.	807822 RECONCILED	11/30/2024	1,551.04
51096	192628 ACCOUNTS_PAYA 11/21/2024 BLE	RICHARDSON; STEVEN	808280 OUTSTANDING		108.27
51050	192629 ACCOUNTS_PAYA 11/21/2024 BLE	DEBRA-KUEMPEL	808405 OUTSTANDING		992.88
51053	192630 ACCOUNTS_PAYA 11/21/2024 BLE	BUSINESS PROFESSIONALS OF AMERICA	808460 OUTSTANDING		250.00
51069	192631 ACCOUNTS_PAYA 11/21/2024 BLE	SOUTHEASTERN EQUIPMENT CO. INC	808501 RECONCILED	11/30/2024	5,247.00
50985	192632 ACCOUNTS_PAYA 11/21/2024 BLE	AMAZON CAPITAL SERVICES	808695 OUTSTANDING		3,961.24
51003	192633 ACCOUNTS_PAYA 11/21/2024 BLE	SOUTHERN OHIO PIZZA INC	808724 OUTSTANDING		2,425.00
50975	192634 ACCOUNTS_PAYA 11/21/2024 BLE	SOUTHWEST OHIO COUNCIL	808737 RECONCILED	11/30/2024	10,445.97
51001	192635 ACCOUNTS_PAYA 11/21/2024 BLE	REITER DAIRY	809091 RECONCILED	11/30/2024	24,396.82
51072	192636 ACCOUNTS_PAYA 11/21/2024 BLE	KEITH PANTLING	809109 RECONCILED	11/30/2024	515.00
51051	192637 ACCOUNTS_PAYA 11/21/2024 BLE	DEFENSE SOAP	809245 OUTSTANDING		825.84
51037	192638 ACCOUNTS_PAYA 11/21/2024 BLE	EVERYDAY SPEECH LLC	809390 RECONCILED	11/30/2024	899.97
51020	192639 ACCOUNTS_PAYA 11/21/2024 BLE	SCHOOL SPECIALTY LLC	809420 OUTSTANDING		405.48
50998	192640 ACCOUNTS_PAYA 11/21/2024 BLE	ALCOR SUPPLY COMPANY	809425 RECONCILED	11/30/2024	2,692.10
50987	192641 ACCOUNTS_PAYA 11/21/2024 BLE	NEIGHBORHOOD BRIDGES	809623 OUTSTANDING		500.00
51090	192642 ACCOUNTS_PAYA 11/21/2024 BLE	WORLD FUEL SERVICES INC.	809664 RECONCILED	11/30/2024	20,675.77
51034	192643 ACCOUNTS_PAYA 11/21/2024 BLE	PRODIGY BUILDING SOLUTIONS LLC	809773 RECONCILED	11/30/2024	213,176.98
51005	192644 ACCOUNTS_PAYA 11/21/2024	GIMKIT INC	809787 OUTSTANDING		3,000.00

Start Date: 11/01/2024 End Date: 11/30/2024

LEBANON CITY SCHOOL DISTRICT

Reference Number	Check Number Type Date	Name	Vendor # Status	Reconcile Date Void Date	Amount
	BLE				
51075	192645 ACCOUNTS_PAYA 11/21/2024 BLE	PURPLE MOONTOWER LLC	809910 OUTSTANDING		\$ 7,000.00
51079	192646 ACCOUNTS_PAYA 11/21/2024 BLE	OHIO SCHOOLS COUNCIL	810116 RECONCILED	11/30/2024	3,539.00
51087	192647 ACCOUNTS_PAYA 11/21/2024 BLE	CP-DBS, LLC	810145 OUTSTANDING		13,775.00
51067	192648 ACCOUNTS_PAYA 11/21/2024 BLE	MCCROBY; ALEX	810304 OUTSTANDING		750.00
51036	192649 ACCOUNTS_PAYA 11/21/2024 BLE	SYNCED UP PRODUCTS, LLC	810311 RECONCILED	11/30/2024	3,197.00
51063	192650 ACCOUNTS_PAYA 11/21/2024 BLE	ALEXANDREW JAMES TERWILLEGER	810318 OUTSTANDING		750.00
51082	192651 ACCOUNTS_PAYA 11/21/2024 BLE	FAIRMONT COMPETITION CHEER	810406 OUTSTANDING		216.00
51031	192652 ACCOUNTS_PAYA 11/21/2024 BLE	FRANK ALEXANDER VANSKOYCK III	810414 RECONCILED	11/30/2024	750.00
51070	192653 ACCOUNTS_PAYA 11/21/2024 BLE	BEAVERCREEK HIGH SCHOOL CHEER	810418 OUTSTANDING		216.00
51049	192654 ACCOUNTS_PAYA 11/21/2024 BLE	KALEIDOSCOPE LEARNING, INC	810467 OUTSTANDING		26,482.13
51091	192655 ACCOUNTS_PAYA 11/21/2024 BLE	GEM CITY BEHAVIORAL SOLUTIONS, LLC	810499 OUTSTANDING		5,000.00
51077	192656 ACCOUNTS_PAYA 11/21/2024 BLE	BULL'S EYE BRANDS, INC	810577 RECONCILED	11/30/2024	3,606.35
51009	192657 ACCOUNTS_PAYA 11/21/2024 BLE	ATLANTIC FOODS CORP	810578 RECONCILED	11/30/2024	1,260.16
51004	192658 ACCOUNTS_PAYA 11/21/2024 BLE	BBC DISTRIBUTING LLC	810597 RECONCILED	11/30/2024	853.04
51013	192659 ACCOUNTS_PAYA 11/21/2024 BLE	NATALIE CHANCE	810635 RECONCILED	11/30/2024	550.00
50999	192660 ACCOUNTS_PAYA 11/21/2024 BLE	WILLIAM REPEDE	810646 OUTSTANDING		550.00
51089	192661 ACCOUNTS_PAYA 11/21/2024 BLE	G & J PEPSI-COLA BOTTLING	810647 RECONCILED	11/30/2024	1,098.85
51055	192662 ACCOUNTS_PAYA 11/21/2024 BLE	KARA PATTERSON	810657 OUTSTANDING		27.20
51071	192663 ACCOUNTS_PAYA 11/21/2024 BLE	BIG AXE SPICE, LLC	810706 RECONCILED	11/30/2024	289.25
50986	192664 ACCOUNTS_PAYA 11/21/2024 BLE	KENNY HUEY	810709 RECONCILED	11/30/2024	464.97

Start Date: 11/01/2024 End Date: 11/30/2024

LEBANON CITY SCHOOL DISTRICT

Reference Number	Check Number Type	Date	Name	Vendor # Status	Reconcile Date Void Date	Amount
51015	192665 ACCOUNTS_PAYA BLE	11/21/2024	HOLLY BEASLEY	810715 OUTSTANDING		\$ 750.00
51028	192666 ACCOUNTS_PAYA BLE	11/21/2024	CAUSEY PUBLIC FINANCE LLC	810716 OUTSTANDING		650.00
50971	192667 REFUND	11/14/2024	GIANNA LUPINETTI	810720 OUTSTANDING		37.15
51018	192668 ACCOUNTS_PAYA BLE	11/21/2024	GUARD CLOSET	810729 RECONCILED	11/30/2024	731.67
51073	192669 ACCOUNTS_PAYA BLE	11/21/2024	MIAMISBURG VIKING CHEER ASSOC.	810730 OUTSTANDING		216.00
51137	192670 ACCOUNTS_PAYA BLE	11/27/2024	BUTLER; SCOTT	21137 OUTSTANDING		122.24
51121	192671 ACCOUNTS_PAYA BLE	11/27/2024	CINTAS	30810 OUTSTANDING		331.53
51151	192672 ACCOUNTS_PAYA BLE	11/27/2024	DALTON; BRIAN	40055 OUTSTANDING		115.83
51138	192673 ACCOUNTS_PAYA BLE	11/27/2024	DELL MARKETING L.P.	40323 OUTSTANDING		182.69
51105	192674 ACCOUNTS_PAYA BLE	11/27/2024	U.S. BANK	50555 OUTSTANDING		3,804.00
51158	192675 ACCOUNTS_PAYA BLE	11/27/2024	FAIRFIELD HIGH SCHOOL	60025 OUTSTANDING		250.00
51102	192676 ACCOUNTS_PAYA BLE	11/27/2024	GORDON FOOD SERVICE	70449 OUTSTANDING		12,011.33
51136	192677 ACCOUNTS_PAYA BLE	11/27/2024	HARMON GOLF COURSE	80244 OUTSTANDING		3,494.50
51132	192678 ACCOUNTS_PAYA BLE	11/27/2024	HOME DEPOT CREDIT SERVICES	80907 OUTSTANDING		13.14
51123	192679 ACCOUNTS_PAYA BLE	11/27/2024	KOCH REFRIGERATION CO.	110442 OUTSTANDING		138.75
51148	192680 ACCOUNTS_PAYA BLE	11/27/2024	KROGER CO.	110545 OUTSTANDING		115.42
51126	192681 ACCOUNTS_PAYA BLE	11/27/2024	KOI AUTO PARTS	120430 OUTSTANDING		405.81
51164	192682 ACCOUNTS_PAYA BLE	11/27/2024	COLEMAN; IENNIFER	121078 OUTSTANDING		64.16
51153	192683 ACCOUNTS_PAYA BLE	11/27/2024	CONNER; LAURA	130074 OUTSTANDING		59.01
51129	192684 ACCOUNTS_PAYA BLE	11/27/2024	MASON HIGH SCHOOL	130594 OUTSTANDING		280.00
51152	192685 ACCOUNTS_PAYA BLE	11/27/2024	MONTGOMERY COUNTY	131520 OUTSTANDING		2,750.00
51111	192686 ACCOUNTS_PAYA BLE	11/27/2024	NATIONAL ASSOCIATION OF	140073 OUTSTANDING		165.00
51128	192687 ACCOUNTS_PAYA	11/27/2024	RIDDELL	180414 OUTSTANDING of 19		434.00

Start Date: 11/01/2024 End Date: 11/30/2024

LEBANON CITY SCHOOL DISTRICT

Reference Number	Check Number Type	Date Name	Vendor # Status	Reconcile Date Void Date Amount
	BLE			
51141	192688 ACCOUNTS_PAYA 11/2 BLE	7/2024 SCHOLASTIC INC.	190290 OUTSTANDING	\$ 97.98
51133	192689 ACCOUNTS_PAYA 11/2 BLE	7/2024 GREENE; CASEY	190500 OUTSTANDING	109.00
51125	192690 ACCOUNTS_PAYA 11/2° BLE	7/2024 TOWNE PEST CONTROL	200392 OUTSTANDING	375.00
51165	192691 ACCOUNTS_PAYA 11/2° BLE	7/2024 TROPHY AWARDS	200559 OUTSTANDING	509.04
51139	192692 ACCOUNTS_PAYA 11/2° BLE	7/2024 CAPITAL ONE	220900 OUTSTANDING	96.46
51103	192693 ACCOUNTS_PAYA 11/2° BLE	7/2024 WARREN COUNTY ESC	230196 OUTSTANDING	560.00
51143	192694 ACCOUNTS_PAYA 11/2 BLE	7/2024 XENIA COMMUNITY SCHOOLS	240120 OUTSTANDING	300.00
51157	192695 ACCOUNTS_PAYA 11/2° BLE		801868 OUTSTANDING	9.38
51100	192696 ACCOUNTS_PAYA 11/2° BLE	7/2024 FRANZ; CLIFTON	802828 OUTSTANDING	30.32
51127	192697 ACCOUNTS_PAYA 11/2 BLE	7/2024 KLOSTERMAN BAKING COMPANY	803558 OUTSTANDING	535.78
51113	192698 ACCOUNTS_PAYA 11/2 BLE		804035 OUTSTANDING	3,935.55
51109	192699 ACCOUNTS_PAYA 11/2' BLE		804212 OUTSTANDING	177.50
51155	192700 ACCOUNTS_PAYA 11/2 BLE		804685 OUTSTANDING	155.52
51122	192701 ACCOUNTS_PAYA 11/2 BLE	7/2024 HERSHEY CREAMERY COMPANY	804945 OUTSTANDING	1,010.40
51150	192702 ACCOUNTS_PAYA 11/2 BLE		805667 OUTSTANDING	293.06
51117	192703 ACCOUNTS_PAYA 11/2° BLE	7/2024 OAPSA TREASURER	806147 OUTSTANDING	125.00
51118	192704 ACCOUNTS_PAYA 11/2° BLE		806488 OUTSTANDING	56.32
51101	192705 ACCOUNTS_PAYA 11/2 BLE	7/2024 FRANK; ANNA	806490 OUTSTANDING	30.17
51146	192706 ACCOUNTS_PAYA 11/2 BLE	7/2024 HODGES; KRISTEN	806523 OUTSTANDING	54.20
51130	192707 ACCOUNTS_PAYA 11/2 BLE		806928 OUTSTANDING	122.26
51120	192708 ACCOUNTS_PAYA 11/2' BLE	7/2024 BOSDELL: EMILY	807346 OUTSTANDING	98.31
51108	192709 ACCOUNTS_PAYA 11/2		807427 OUTSTANDING	39.60

Start Date: 11/01/2024 End Date: 11/30/2024

LEBANON CITY SCHOOL DISTRICT

Reference Number Che	ck Number Type Date	Name	Vendor # Status	Reconcile Date Void Date Amount
	BLE			
51142	192710 ACCOUNTS_PAYA 11/27/202 BLE	4 SUNRISE COOPERATIVE INC.	807482 OUTSTANDING	\$ 161.53
51135	192711 ACCOUNTS_PAYA 11/27/202 BLE		807511 OUTSTANDING	45.86
51131	192712 ACCOUNTS_PAYA 11/27/202 BLE	FLOWERS FROM THE RAFTERS	807735 OUTSTANDING	101.41
51107	192713 ACCOUNTS_PAYA 11/27/202 BLE	4 CINCINNATI RADIATOR	808080 OUTSTANDING	615.00
51163	192714 ACCOUNTS_PAYA 11/27/202 BLE	4 FLINT; AMY	808116 OUTSTANDING	14.69
51149	192715 ACCOUNTS_PAYA 11/27/202 BLE	4 CENGAGE LEARNING INC/GALE	808462 OUTSTANDING	1,127.50
51115	192716 ACCOUNTS_PAYA 11/27/202 BLE	4 AMAZON CAPITAL SERVICES	808695 OUTSTANDING	753.38
51160	192717 ACCOUNTS_PAYA 11/27/202 BLE		808724 OUTSTANDING	1,269.00
51104	192718 ACCOUNTS_PAYA 11/27/202 BLE		809091 OUTSTANDING	6,407.09
51124	192719 ACCOUNTS_PAYA 11/27/202 BLE	4 KEITH PANTLING	809109 OUTSTANDING	2,000.00
51147	192720 ACCOUNTS_PAYA 11/27/202 BLE	4 APG OFFICE FURNISHINGS INC.	809219 OUTSTANDING	904.15
51119	192721 ACCOUNTS_PAYA 11/27/202 BLE	4 ALCOR SUPPLY COMPANY	809425 OUTSTANDING	2,357.85
51166	192722 ACCOUNTS_PAYA 11/27/202 BLE	4 AVID SIGNS PLUS LLC.	809483 OUTSTANDING	170.00
51140	192723 ACCOUNTS_PAYA 11/27/202 BLE	S&S SCHOOL BUS SEATS AND PARTS	809582 OUTSTANDING	1,292.97
51134	192724 ACCOUNTS_PAYA 11/27/202 BLE	4 HADDIX; GINGER	809701 OUTSTANDING	13.50
51114	192725 ACCOUNTS_PAYA 11/27/202 BLE	4 ROBERT REYNOLDS	809929 OUTSTANDING	52.62
51116	192726 ACCOUNTS_PAYA 11/27/202 BLE	4 WENDY PLANICKA	809932 OUTSTANDING	127.44
51145	192727 ACCOUNTS_PAYA 11/27/202 BLE		810054 OUTSTANDING	12.94
51154	192728 ACCOUNTS_PAYA 11/27/202 BLE		810164 OUTSTANDING	275.00
51144	192729 ACCOUNTS_PAYA 11/27/202 BLE		810334 OUTSTANDING	14.82
51161	192730 ACCOUNTS_PAYA 11/27/202 BLE		810355 OUTSTANDING	225.00
		16	of 10	

Start Date: 11/01/2024 End Date: 11/30/2024

LEBANON CITY SCHOOL DISTRICT

Reference Number C	Check Number Type	Date	Name	Vendor # Status	Reconcile Date Void Date	Amount
51110	192731 ACCOUNTS_PAYA 1 BLE	1/27/2024	HIREN PATEL	810404 OUTSTANDING		\$ 153.80
51106	192732 ACCOUNTS_PAYA 1 BLE	1/27/2024	ATLANTIC FOODS CORP	810578 OUTSTANDING		1,226.81
51112	192733 ACCOUNTS_PAYA 1 BLE	1/27/2024	G & J PEPSI-COLA BOTTLING	810647 OUTSTANDING		868.30
51156	192734 ACCOUNTS_PAYA 1 BLE	1/27/2024	AUDREY McCLURE	810654 OUTSTANDING		37.64
51159	192735 ACCOUNTS_PAYA 1 BLE	1/27/2024	MARYSVILLE HIGH SCHOOL	810734 OUTSTANDING		250.00
51167	192736 REFUND 1	1/21/2024	WOOD, AUTUMN	807562 OUTSTANDING		49.47
51168	192737 REFUND 1	1/21/2024	AMANDA CALLAHAN	810708 OUTSTANDING		14.75
51169	192738 REFUND 1	1/27/2024	KAYSE MALICOTE	810735 OUTSTANDING		5.00
50935	192742 ACCOUNTS_PAYA 1 BLE	1/14/2024	LEBANON CITY SCHOOLS	800560 RECONCILED	11/30/2024	830.75
51056	192743 ACCOUNTS_PAYA 1 BLE	1/21/2024	THE ANDOVER BANK	808799 RECONCILED	11/30/2024	295,955.75
51180	192744 ACCOUNTS_PAYA 1 BLE	1/29/2024	DRAGONFLY ATHLETICS, LLC	810300 RECONCILED	11/30/2024	1,980.00
50976	192745 ACCOUNTS_PAYA 1 BLE	1/19/2024	HOMETOWN TICKETING, INC	810521 RECONCILED	11/30/2024	149.72
50876	192746 ACCOUNTS_PAYA 1 BLE	1/14/2024	HOMETOWN TICKETING, INC	810521 RECONCILED	11/30/2024	311.66
50970	192747 ACCOUNTS_PAYA 1 BLE	1/14/2024	Huntington National Bank	900004 OUTSTANDING		2,100,925.00
51173	192748 ACCOUNTS_PAYA 1 BLE	1/29/2024	STATE TEACHERS RETIREMENT SYS	901022 RECONCILED	11/30/2024	183,410.00
51177	192749 ACCOUNTS_PAYA 1 BLE	1/29/2024	STATE TEACHERS RETIREMENT SYS	901022 RECONCILED	11/30/2024	15,414.56
50961	192750 ACCOUNTS_PAYA 1 BLE	1/14/2024	STATE TEACHERS RETIREMENT SYS	901022 RECONCILED	11/30/2024	183,410.00
50963	192751 ACCOUNTS_PAYA 1 BLE	1/14/2024	STATE TEACHERS RETIREMENT SYS	901022 RECONCILED	11/30/2024	15,414.56
51178	192752 ACCOUNTS_PAYA 1 BLE	1/29/2024	SCHOOL EMPLOYEES RETIREMENT	901030 RECONCILED	11/30/2024	2,877.40
51171	192753 ACCOUNTS_PAYA 1 BLE	1/29/2024	SCHOOL EMPLOYEES RETIREMENT	901030 RECONCILED	11/30/2024	76,677.00
51172	192754 ACCOUNTS_PAYA 1 BLE	1/29/2024	SCHOOL EMPLOYEES RETIREMENT	901030 RECONCILED	11/30/2024	150,780.11
50960	192755 ACCOUNTS_PAYA 1 BLE	1/14/2024	SCHOOL EMPLOYEES RETIREMENT	901030 RECONCILED	11/30/2024	76,677.00
50962	192756 ACCOUNTS_PAYA 1 BLE	1/14/2024	SCHOOL EMPLOYEES	901030 RECONCILED	11/30/2024	2,802.40

Start Date: 11/01/2024 End Date: 11/30/2024

LEBANON CITY SCHOOL DISTRICT

Reference Number	Check Number Type Date	Name	Vendor # Status	Reconcile Date Void Date	Amount
		RETIREMENT			
51099	192757 ACCOUNTS_PAYA 11/21/2024 BLE	LEBANON CITIZENS	901035 RECONCILED	11/30/2024	\$ 68.64
51098	192758 ACCOUNTS_PAYA 11/21/2024 BLE	LEBANON CITIZENS	901035 RECONCILED	11/30/2024	281.92
51179	192759 ACCOUNTS_PAYA 11/29/2024 BLE	LEBANON CITY SCHOOLS	901040 RECONCILED	11/30/2024	277.00
50967	192760 ACCOUNTS_PAYA 11/14/2024 BLE	LEBANON CITY SCHOOLS	901040 RECONCILED	11/30/2024	1,219.78
51175	192761 ACCOUNTS_PAYA 11/29/2024 BLE	LCSD PAYROLL/MEDICA RE	901041 RECONCILED	11/30/2024	25,322.92
51174	192762 ACCOUNTS_PAYA 11/29/2024 BLE	LCSD PAYROLL/MEDICA RE	901041 RECONCILED	11/30/2024	30,417.23
51162	192763 ACCOUNTS_PAYA 11/27/2024 BLE	WARREN COUNTY ESC	901055 RECONCILED	11/30/2024	1,333.55
50968	192764 ACCOUNTS_PAYA 11/14/2024 BLE	WARREN COUNTY ESC	901055 RECONCILED	11/30/2024	1,333.56
51024	192765 ACCOUNTS_PAYA 11/21/2024 BLE	OHIO DEPARTMENT OF TAXATION	901065 RECONCILED	11/30/2024	5,291.57
50966	192766 ACCOUNTS_PAYA 11/14/2024 BLE	BANK OF NEW YORK (THE)	901080 RECONCILED	11/30/2024	67,083.75
50969	192767 ACCOUNTS_PAYA 11/14/2024 BLE	BANK OF NEW YORK (THE)	901080 RECONCILED	11/30/2024	265,000.00
51176	192768 ACCOUNTS_PAYA 11/29/2024 BLE	TUITION	901090 RECONCILED	11/30/2024	21,691.39
50964	192769 ACCOUNTS_PAYA 11/14/2024 BLE	TUITION	901090 RECONCILED	11/30/2024	21,597.47
50965	192770 ACCOUNTS_PAYA 11/14/2024 BLE	US BANK	901095 RECONCILED	11/30/2024	213,970.00
51097	192771 ACCOUNTS_PAYA 11/21/2024 BLE	BUSINESSOLVER. COM, INC.	901106 RECONCILED	11/30/2024	0.81
51182	192773 ACCOUNTS_PAYA 11/29/2024 BLE	SCHOOL EMPLOYEES RETIREMENT	901030 RECONCILED	11/30/2024	202.24
51183	192774 ACCOUNTS_PAYA 11/29/2024 BLE	LCSD PAYROLL/MEDICA RE	901041 RECONCILED	11/30/2024	0.06
51184	192775 ACCOUNTS_PAYA 11/29/2024 BLE	LCSD PAYROLL/MEDICA RE	901041 RECONCILED	11/30/2024	159.11
51185	192776 ACCOUNTS_PAYA 11/29/2024 BLE	SWOOSH Insurance Consortium	900005 RECONCILED	11/30/2024	741,638.42
51187	192838 ACCOUNTS_PAYA 11/29/2024 BLE	METLIFE	900008 RECONCILED	11/30/2024	36,592.20

Start Date: 11/01/2024 End Date: 11/30/2024

LEBANON CITY SCHOOL DISTRICT

Reference Number	Check Number	Туре	Date	Name	Vendor #	Status	Reconcile Date	Void Date	Amount
51186		ACCOUNTS_PAYA BLE	11/29/2024	RELIASTAR LIFE INSURANCE CO.	9057151	RECONCILED	11/30/2024		\$ 2,223.71
51252		ACCOUNTS_PAYA BLE	11/29/2024	REDTREE INVESTMENT GROUP	810514	RECONCILED	11/30/2024		312.89
Grand Total									\$ 6.539.442.74

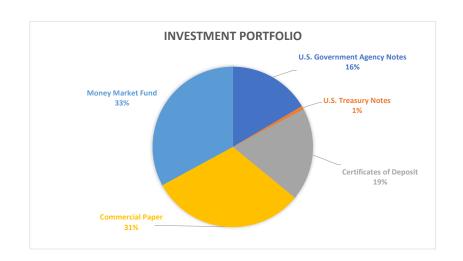
Lebanon City School District Investment Report 11/30/2024

						Yield		
Туре	Issuer	Cost	Coupon Rate	Maturity Date	Purchase Date	to Maturity	Days to Maturity	Market Value
						•	•	
U.S. GOVERNMENT AGENCY NOTES	D 100	0.5.000.00	0.5504	10/22/2025	10/02/000	0.550	22.5	04.004.05
FHLM Note (3134GWZV1)	Red Tree Investments	95,000.00	0.65%	10/22/2025	10/23/2020	0.65%	326	91,901.96
FFCB Note (3133EPBJ3)	Red Tree Investments	99,568.00	4.38%	2/23/2026	2/23/2023	4.53%	450	100,081.52
FHLB Note (3130B2TM7)	Red Tree Investments	100,000.00	4.70%	9/10/2029	9/24/2024	4.70%	1,745	99,762.51
FHLB Note (3130B32S1)	Red Tree Investments	99,500.00	4.00%	10/2/2029	10/9/2024	4.11%	1,767	98,548.57
FHLB Note (3130ALKB9)	Red Tree Investments	90,000.00	1.00%	3/17/2026	3/17/2021	0.95%	472	87,296.15
FHLB Bond (3130ALRR7)	Huntington National Bank	1,000,000.00	1.00%	1/15/2026	10/28/2021	1.07%	411	963,350.00
FHLB Consolidated Bond (3130APJZ9)	Huntington National Bank	1,000,000.00	1.20%	10/28/2026	10/25/2021	1.31%	697	942,880.00
FHLB Consolidated Bond (3130APK38)	Huntington National Bank	1,000,000.00	0.88%	6/27/2025	10/22/2021	0.92%	209	979,910.00
FHLM Bond (3134HANE9)	Huntington National Bank	1,000,000.00	3.50%	9/26/2028	9/24/2024	3.63%	1,396	967,970.00
FHLM Bond (3134HAUF8)	Huntington National Bank	1,247,500.00	4.25%	10/23/2029	10/23/2029	4.31%	1,788	1,236,000.00
U.S. TREASURY NOTES								
US Treasury Note (91282CHQ7)	Red Tree Investments	79,540.62	4.13%	7/31/2028	3/28/2024	4.27%	1,339	80,003.12
US Treasury Note (9128285M8)	Red Tree Investments	117,923.44	3.13%	11/15/2028	10/3/2024	3.58%	1,446	115,725.00
US Treasury Note (91282CJR3)	Red Tree Investments	98,753.91	3.75%	12/31/2028	1/19/2024	4.03%	1,492	98,628.91
US Treasury Note (91282CJR3)	Red Tree Investments	99,531.25	3.75%	12/31/2028	8/12/2024	3.87%	1,492	98,628.91
US Treasury Note (91282CKD2)	Red Tree Investments	109,772.27	4.25%	2/28/2029	11/19/2024	4.30%	1,551	110,575.78
US Treasury Note (91282CKT7)	Red Tree Investments	114,676.79	4.50%	5/31/2029	5/31/2024	4.56%	1,643	116,882.23
US Treasury Note (91282CEV9)	Red Tree Investments	112,641.60	3.25%	6/30/2029	8/30/2024	3.72%	1,673	110,916.60
US Treasury Note (91282CLC3)	Red Tree Investments	99,366.83	4.00%	7/31/2029	7/31/2024	4.14%	1,704	99,578.12
US Treasury Note (91282CLK5)	Red Tree Investments	109,604.69	3.63%	8/31/2029	9/5/2024	3.70%	1,735	107,808.59
US Treasurer Note (91282CLN9)	Red Tree Investments	99,804.55	3.50%	9/30/2029	9/30/2024	3.54%	1,765	97,414.06
US Treasurer Note (91282CLR0)	Red Tree Investments	99,835.94	4.13%	10/31/2029	11/4/2024	4.16%	1,796	100,148.44
CERTIFICATES OF DEPOSIT								
Certificate of Deposit (15131XFF9)	Red Tree Investments	99,900.00	4.50%	1/31/2025	1/31/2023	4.55%	62	99,944.30
Certificate of Deposit (856285TF8)	Red Tree Investments	247,132.00	1.60%	4/29/2025	4/29/2020	1.67%	150	245,067.20
Certificate of Deposit (02589AF31)	Huntington National Bank	250,000.00	5.00%	9/21/2026	9/15/2023	4.99%	660	253,432.50
Certificate of Deposit (254676AN9)	Huntington National Bank	250,000.00	5.00%	9/21/2026	9/15/2023	4.99%	660	253,432.50
Certificate of Deposit (66476QED6)	Huntington National Bank	250,000.00	5.20%	9/22/2025	9/15/2023	5.20%	296	251,575.00
Certificate of Deposit (8562853P4)	Huntington National Bank	250,000.00	5.25%	9/22/2025	9/15/2023	5.25%	296	251,672.50
Certificate of Deposit (87165H2V1)	Huntington National Bank	250,000.00	5.25%	9/22/2025	9/15/2023	5.25%	296	251,672.50
Money Market (ICS Acct)	Huntington National Bank	4,795,457.18	4.05%	11/30/2024	11/30/2024	4.05%	-	4,795,457.18
COMMERICAL PAPER								
Commerical Paper (06054NRH6)	Red Tree Investments	101,030.01	0.00%	4/17/2025	7/22/2024	5.26%	138	103,143.49
Commerical Paper (62479LST3)	Red Tree Investments	111,032.50	0.00%	5/27/2025	8/30/2024	4.76%	178	112,422.85
Commercial Paper (638783JTT7)	Red Tree Investments Red Tree Investments	111,429.25	0.00%	6/27/2025	9/30/2024	4.70%	209	111,997.35
Commercial Paper (17327AUE5)	Red Tree Investments Red Tree Investments	111,545.69	0.00%	7/14/2025	11/13/2024	4.27%	209	111,755.73
* '		1,241,141.67	0.00%	6/25/2025	10/21/2024	4.39% N/A	207	1,242,439.37
Commercial Paper (17777A OS9)	Huntington National Bank Huntington National Bank	1,614,009.69	0.00%	3/26/2025	8/13/2024	N/A N/A		1,635,722.50
Commercial Paper (17277AQS9) Commercial Paper (22533TNQ5)	Huntington National Bank Huntington National Bank	1,734,159.74	0.00%	1/24/2025	8/13/2024 4/29/2024	N/A N/A	116 55	1,787,316.03
* '	6		0.00%	2/18/2025	7/17/2024	N/A N/A	80	1,163,023.81
Commercial Paper (45685QPJ2)	Huntington National Bank	1,140,776.70	0.00%	1/21/2025	5/20/2024	N/A N/A	52	
Commercial Paper (55607KNM4)	Huntington National Bank	1,089,541.48	0.00%	1/21/2025	3/20/2024	IN/A	32	1,117,497.20

Commerical Paper (78O15CR95)	Huntington National Bank	1,253,347.62	0.00%	4/9/2025	7/12/2014	N/A	130	1,278,854.46
Commerical Paper (83368YNR4)	Huntington National Bank	2,217,383.97	0.00%	3/21/2025	6/27/2024	N/A	111	2,267,800.00
Commerical Paper (8923AON74)	Huntington National Bank	1,928,485.34	0.00%	1/7/2025	4/12/2024	N/A	38	1,990,163.36
MONEY MARKET FUND								
Money Market (USBMMF)	Red Tree Investments	8,893.69	4.51%	11/30/2024	11/30/2024	4.51%	-	8,893.69
Money Market	Star Ohio General Fund	11,261,604.99	4.86%	11/30/2024	11/30/2024	4.86%	-	11,261,604.99
Money Market	Star Ohio Expendable Trust Scholarships	172,995.08	4.86%	11/30/2024	11/30/2024	4.86%	-	172,995.08
Money Market	Star Ohio Nonexpendable Trust Scholarships	132,414.85	4.86%	11/30/2024	11/30/2024	4.86%	-	132,414.85
Money Market	Star Ohio Construction Retainage	2,602.87	4.86%	11/30/2024	11/30/2024	4.86%	-	2,602.87
Money Market (HCS-020103)	Huntington National Bank	17,205.42	4.20%	11/30/2024	11/30/2024	4.13%	-	17,205.42
Total Portfolio		\$37,515,110					_	\$37,624,117
Weighted Average Yield and Days to Maturity	1						_	

11/30/2024

TOTALS



Lebanon City School District Interest Income for Month Ending November 30, 2024

Fund Name	Fund Number		Fund Balance	% of Total Fund Balance	Interest to be Allocated		Interest to Post	
General Fund	001	\$	26,196,968.59	68.69%	\$	62,756.07	\$	43,108.56
Bond Retirement Fund	002	\$	8,346,776.28	21.89%	\$	62,756.07	\$	13,735.08
Lebanon Athletics Facilities PI	003-9008	\$	157,511.92	0.41%	\$	62,756.07	\$	259.19
Capital Projects Fund	003-9099	\$	1,449,262.14	3.80%	\$	62,756.07	\$	2,384.84
Construction Fund	004-9000	\$	46,756.62	0.12%	\$	62,756.07	\$	76.94
Food Service Fund	006	\$	445,364.98	1.17%	\$	62,756.07	\$	732.87
Classroom Facilities Maint. Fund	034-0000	\$	629,176.85	1.65%	\$	62,756.07	\$	1,035.35
St. Francis Fund	401-90xx	\$	102,486.55	0.27%	\$	62,756.07	\$	168.65
LUMK Fund	401-91xx	\$	10,045.94	0.03%	\$	62,756.07	\$	16.53
Lebanon Christian Fund	401-92xx	\$	139,194.60	0.36%	\$	62,756.07	\$	229.05
Classroom Facilities LFI Share	004-9003	\$	324,393.01	0.85%	\$	62,756.07	\$	533.81
Classroom Facilities Fund State Share	010-9900	\$	-	0.00%	\$	62,756.07	\$	-
Classroom Facilities Fund Local Share	010-9901	\$	288,777.99	0.76%	\$	62,756.07	\$	475.20
		\$	38,136,715.47	100.00%			\$	62,756.07
								0.00
Expendable Trust Accounts	-	Φ.	1 (00 07	0.020/	Φ.	607.20	Φ.	< 10
Administration Scholarship	007-9003	\$	1,609.97	0.93%	\$	687.29	\$	6.42
Dennis Jeffery Scholarship	007-9006	\$	124.50	0.07%	\$	687.29	\$	0.50
Audrey Aileen Kite Scholarship	007-9007	\$	140,831.18	81.73%	\$	687.29	\$	561.73
Jarod Bennett Scholarship	007-9009	\$	618.02	0.36%	\$	687.29	\$	2.47
Donald L. Palmer Scholarship	007-9013	\$	8,552.32	4.96%	\$	687.29	\$	34.11
Diversity/Achievement Scholarship	007-9017	\$	558.06	0.32%	\$	687.29	\$	2.23
Gloria Taylor Memorial Scholarship	007-9019	\$	12,223.80	7.09%	\$	687.29	\$	48.76
Molly McCool Scholarship	007-9100	\$	246.38	0.14%	\$	687.29	\$	0.98
Rosalee Satchell/Domino's Pizza Scholar	007-9101	\$	7,543.56	4.38%	\$	687.29	\$	30.09
		\$	172,307.79	100.00%			\$	687.29
Non-Expendable Trust Accounts	_							0.00
Louisa Wright Scholarship	008-0000	\$	16,074.48	12.18%	\$	526.07	\$	64.09
Michael Rourke Scholarship	008-9001	\$	3,707.74	2.81%	\$	526.07	\$	14.78
Friends of Academics Scholarship	008-9002	\$	105,704.33	80.12%	\$	526.07	\$	421.47
Ron Lefeber Scholarship	008-9004	\$	6,452.23	4.89%	\$	526.07	\$	25.73
		\$	131,938.78	100.00%			\$	526.07
								0.00
Grand Total						and Total Interest	\$	63,969.43